

Inclusive Housing Finance Program (P150993)

MIDDLE EAST AND NORTH AFRICA | Egypt, Arab Republic of | Finance & Markets Global Practice | IBRD/IDA | Program-for-Results | FY 2015 | Seq No: 1 | ARCHIVED on 04-Oct-2015 | ISR20383 |

Program Development Objectives

Program Development Objective (from Program-for-Results Appraisal Document)

The Social Housing Program's responsibilities include preparing a national housing policy, strategies and plans, developing new programs, comprehensive targeting criteria and implementation guidelines. Its mandate will include the coordination of all residential initiatives by entities other than Ministry of Housing, Utilities, Urban Development (MOHUUD), the establishment of a monitoring and evaluation system, and the collection of land and housing market data. In this sense, it would be expected to consolidate the functions of several housing agencies/units and programs within MOHUUD. Based on its access to information and analytical work, the SHP/Fund will advise on the formulation of legislation and decrees, and decide upon the allocation of financial resources from the Fund to other entities tasked with housing production, land development, and the delivery of housing programs.

Overall Ratings

Name	Previous Rating	Current Rating
Progress towards achievement of PDO		Moderately Satisfactory
Overall Implementation Progress (IP)		Moderately Satisfactory
Overall Risk Rating		Substantial

Implementation Status and Key Decisions

The project was approved by the Board on May 5, 2015 and signed on June 10, 2015. the Project will become effective once the Bank receive the presidential approval.





Data on Financial Performance

Disbursements (by loan)

Project	Loan/Credit/TF	Status	Currency	Original	Revised	Cancelled	Disbursed	Undisbursed	Disbursed
P150993	IBRD-84980	Not Effective	USD	500.00	500.00	0.00	0.00	500.00	0%
Key Dates	s (by loan)								
Project	Loan/Credit/TF	Status	Approval Dat	e Signir	ng Date	Effectiveness [Date Orig.	Closing Date	Rev. Closing Date
P150993	IBRD-84980	Not Effective	05-May-2015				30-Jur	2020-ו	

Disbursement Linked Indicators (DLI)

► Establishment and operation of an internal audit function within SHF providing assurance service for the ownership and rental programs affiliated with the SHF (Yes/No)

	Baseline	Actual (Previous)	Actual (Current)
Value	Ν		Ν
Date			09-Aug-2015

Comments

Allocated financing is \$25 million, represents 5% of total financing

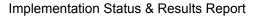
► Establishing a housing M&E system functioning and informing the Multi-Year Plan and Annual Targets (Yes/No)

	Baseline	Actual (Previous)	Actual (Current)
Value	Ν		Ν
Date			09-Aug-2015

Comments

Allocated financing is \$25 million, represents 5% of total financing

Results





Results Area

Intermediate Results Area

Strengthening Governance and Institutional Set-up of Housing Sector
Enhancing Transparency and Accountability of Social Housing Programs
Improving Access to Affordable Housing
Promoting Well Located Social Housing
Promoting Private Sector Participation in Low-Income Housing

Project Development Objective Indicators

► Number of targeted households accessing ownership and rental housing units with support from the Program (Number, Custom)

	Baseline	Actual (Previous)	Actual (Current)	End Target
Value	0.00		0.00	830000.00
Date			09-Aug-2015	30-Jun-2020

▲ female-headed households as a percentage of benefeciaries (Percentage, Custom Supplement)

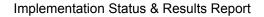
	Baseline	Actual (Previous)	Actual (Current)	End Target
Value			0.00	24.00

▶ Percentage of Program beneficiaries in bottom 20% of the income distribution (Percentage, Custom)

	Baseline	Actual (Previous)	Actual (Current)	End Target
Value	0.00		0.00	50.00
Date			09-Aug-2015	30-Jun-2020

▶ Percentage of income spent on housing costs by Program beneficiaries (Percentage, Custom)

Baseline Actual (Previous) Actual (Current) End Target





The World Bank

Inclusive Housing Finance Program (P150993)

Value	0.00	 0.00	30.00
Date		 09-Aug-2015	30-Jun-2020

► Establishment of a housing M&E system functioning and informing the Multi-Year Plan and Annual Targets (Yes/No, Custom)

	Baseline	Actual (Previous)	Actual (Current)	End Target
Value	Ν		Ν	Υ
Date			09-Aug-2015	30-Jun-2016

Overall Comments

Intermediate Results Indicators

► Completed executive by-laws, organizational structure, financing model, fiduciary arrangements, operating systems for the SHF (Yes/No, Custom)

	Baseline	Actual (Previous)	Actual (Current)	End Target
Value	Ν		Ν	Υ
Date	10-Aug-2015		10-Aug-2015	31-Dec-2016

▶ SHF fully staffed as per organizational plan (Yes/No, Custom)

	Baseline	Actual (Previous)	Actual (Current)	End Target
Value	Ν		Ν	
Date	10-Aug-2015		10-Aug-2015	31-Dec-2017

▶ Internal audit function providing assurance services for the ownership and rental programs affiliated with the SHF established and operating (Yes/No, Custom)

	Baseline	Actual (Previous)	Actual (Current)	End Target
Value	Ν		Ν	Υ
Date	10-Aug-2015		10-Aug-2015	31-Dec-2016



Adequate staffing of social officers as per organizational plan (Yes/No, Custom)

	Baseline	Actual (Previous)	Actual (Current)	End Target
Value	Ν		Ν	Y
Date	10-Aug-2015		10-Aug-2015	31-Dec-2017

▶ Number of capacity building and training workshops conducted for the hired social workers at the Central and Governorate level. (Number, Custom)

	Baseline	Actual (Previous)	Actual (Current)	End Target
Value	0.00		0.00	27.00
Date	10-Aug-2015		10-Aug-2015	31-Dec-2020

▶ Mechanism to monitor occupancy of housing post-subsidy established and functioning as per DLI definition (Yes/No, Custom)

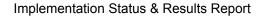
	Baseline	Actual (Previous)	Actual (Current)	End Target
Value	Ν		Ν	Y
Date	10-Aug-2015		10-Aug-2015	31-Dec-2017

> Percentage of rental housing units occupied by targeted beneficiaries at least 1 year after lease (Percentage, Custom)

	Baseline	Actual (Previous)	Actual (Current)	End Target
Value	0.00		0.00	75.00
Date	10-Aug-2015		10-Aug-2015	31-Dec-2018

Percentage of housing units occupied by low-income residents after at least 1 year (AMP) (Percentage, Custom)

	Baseline	Actual (Previous)	Actual (Current)	End Target
Value	0.00		0.00	85.00
Date	10-Aug-2015		10-Aug-2015	31-Dec-2020





► Establish a unified social programs and beneficiary databases (Yes/No, Custom)

Value	Ν		Ν	Y
Date	10-Aug-2015		10-Aug-2015	31-Dec-2017
Establish an accou	ntability and transparency mechan	ism established and function	ing as per DLI definition	(Yes/No, Custon
	Baseline	Actual (Previous)	Actual (Current)	End Target
Value	Ν		Ν	Y
Date	10-Aug-2015		10-Aug-2015	31-Dec-2016
Average time requi	red to resolve complaints in AMP (days) (Days, Custom)		
	Baseline	Actual (Previous)	Actual (Current)	End Target
Value	60.00		60.00	20.00
Date	10-Aug-2015		10-Aug-2015	31-Dec-2020
	lved complaints received by SHF a		-	m)
	-	and Governorate housing offi	ces (Percentage, Custo	
	-	and Governorate housing offi Actual (Previous)	ces (Percentage, Custo Actual (Current) 0.00	
Percentage of reso	Ived complaints received by SHF a		Actual (Current)	m) End Target
Percentage of reso	Ived complaints received by SHF a Baseline 0.00	Actual (Previous) 	Actual (Current) 0.00 10-Aug-2015	m) End Target 90.00 31-Dec-2020
Percentage of reso	Ived complaints received by SHF a Baseline 0.00 10-Aug-2015	Actual (Previous) 	Actual (Current) 0.00 10-Aug-2015	m) End Target 90.00 31-Dec-2020
Percentage of reso	Ived complaints received by SHF a Baseline 0.00 10-Aug-2015 eports on complaints and how issu	Actual (Previous) es were resolved, including r	Actual (Current) 0.00 10-Aug-2015	m) End Target 90.00 31-Dec-2020 , Custom)
Percentage of reso Value Date Annual published re	Ived complaints received by SHF a Baseline 0.00 10-Aug-2015 eports on complaints and how issu Baseline	Actual (Previous) es were resolved, including r Actual (Previous)	Actual (Current) 0.00 10-Aug-2015 resolution rates (Yes/No Actual (Current)	m) End Target 90.00 31-Dec-2020 , Custom) End Target
Percentage of reso Value Date Annual published re Value Date	Ived complaints received by SHF a Baseline 0.00 10-Aug-2015 eports on complaints and how issue Baseline N	Actual (Previous) es were resolved, including r Actual (Previous)	Actual (Current) 0.00 10-Aug-2015 resolution rates (Yes/No Actual (Current) N 10-Aug-2015	m) End Target 90.00 31-Dec-2020 , Custom) End Target Y
Percentage of reso Value Date Annual published re Value Date	Ived complaints received by SHF a Baseline 0.00 10-Aug-2015 eports on complaints and how issu Baseline N 10-Aug-2015	Actual (Previous) es were resolved, including r Actual (Previous)	Actual (Current) 0.00 10-Aug-2015 resolution rates (Yes/No Actual (Current) N 10-Aug-2015	m) End Target 90.00 31-Dec-2020 , Custom) End Target Y



The World Bank

Inclusive Housing Finance Program (P150993)

Value	0.00	 0.00	725000.00
Date	10-Aug-2015	 10-Aug-2015	31-Dec-2020

▶ Number of households participating in rental subsidy programs (Number, Custom)

	Baseline	Actual (Previous)	Actual (Current)	End Target
Value	0.00		0.00	105000.00
Date	10-Aug-2015		10-Aug-2015	31-Dec-2020

▶ Number of previously vacant units occupied 1 year after inclusion into the Program (Number, Custom)

	Baseline	Actual (Previous)	Actual (Current)	End Target
Value	0.00		0.00	30000.00
Date	10-Aug-2015		10-Aug-2015	31-Dec-2020

▶ Percent of demand-side subsidies supporting the purchase or rental of housing units within a 60 minute travel time to an employment center (Percentage, Custom)

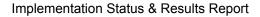
	Baseline	Actual (Previous)	Actual (Current)	End Target
Value	0.00		0.00	50.00
Date	10-Aug-2015		10-Aug-2015	31-Dec-2020

▶ Percent of demand-side subsidies supporting the purchase or rental of housing units within a 45 minute travel time to an employment center (Percentage, Custom)

	Baseline	Actual (Previous)	Actual (Current)	End Target
Value	0.00		0.00	50.00
Date	10-Aug-2015		10-Aug-2015	31-Dec-2015

► Percent of demand-side subsidies supporting the purchase or rental of housing units within a 30 minute travel time to an employment center (Percentage, Custom)

	Baseline	Actual (Previous)	Actual (Current)	End Target
Value	0.00		0.00	15.00





The World Bank Inclusive Housing Finance Program (P150993)

Date 10-Aug-2015 10-Aug-2015 31-Dec-2020				
	Date	10 //ug 2010	 10-Aug-2015	31-Dec-2020

► Percentage of land made available for SHF developments that complies with location and service criteria stated in Law (Percentage, Custom)

	Baseline	Actual (Previous)	Actual (Current)	End Target
Value	0.00		0.00	100.00
Date	10-Aug-2015		10-Aug-2015	31-Dec-2020

► Number of demand-side subsidies supporting the purchase or rental of housing units developed by the private sector (Number, Custom)

	Baseline	Actual (Previous)	Actual (Current)	End Target
Value	0.00		0.00	250000.00
Date	10-Aug-2015		10-Aug-2015	31-Dec-2020

► Percent of demand-side subsidies supporting the purchase or rental of housing units developed by the private sector (Percentage, Custom)

	Baseline	Actual (Previous)	Actual (Current)	End Target
Value	0.00		0.00	43.00
Date	10-Aug-2015		10-Aug-2015	31-Dec-2020

▶ PPP guidelines publically disseminated (Yes/No, Custom)

	Baseline	Actual (Previous)	Actual (Current)	End Target
Value	Ν		Ν	Y
Date	10-Aug-2015		10-Aug-2015	31-Dec-2016

Overall Comments