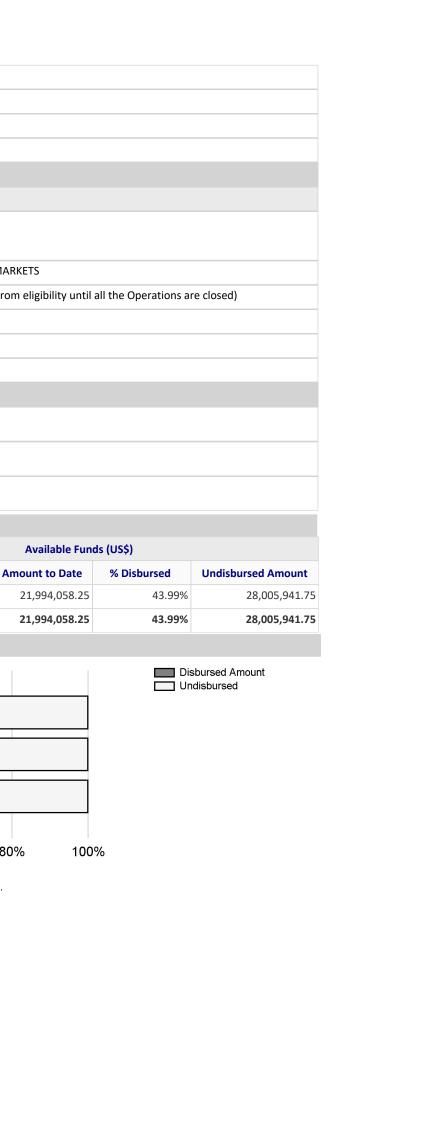
# **PMR Public Report**

Operation Numb	er	RG-L1143				Chie	f of Operations Validati	on Date	04/13	/23			
Year- PMR Cycle		Second peri	od Jan-Dec 2022			Divis	sion Chief Validation Da	te	04/19	/23			
Last Update		04/13/23				Cour	ntry Representative Val	idation Date	04/27/23				
PMR Validation S	Stage	Validated by	/ Representative										
Basic Data													
<b>Operation Prof</b>	ile												
Operation Name			n of Eastern Caribbean	lth, Social and Econom States (OECS) Membe		Loan	n Number		5156/OC-RG				
Executing Agency	у	CARIBBEAN	DEVELOPMENT BANK			Sect	or/Subsector		FINAN	ICIAL MARKETS			
Team Leader		SIERRA GON	IZALEZ, EDUARDO			Ove	rall Stage		Disbursing (From eligibility until all the Operations are closed)				
Operation Type		Loan Operat	tion			Country			Regional				
Lending Instrume	ent	Investment	Loan			Convergence related Operation(s)							
Borrower		CARIBBEAN	DEVELOPMENT BANK										
Environmental	and Social S	Safeguards											
Impacts Category							/Were the objective(s) rmulated?	of this operation	NO				
Safeguard Perfor Rating	rmance	е			Date of approval								
Safeguard Perfor Rating - Rational													
Financial Data													
				<b>Total Cost and Source</b>	•				Available Funds (US\$)				
Operations	Origin	al IDB	Current IDB	Local Counterpart	Co-Financing / Cou	intry	<b>Total Original Cost</b>	Current IDB		Disb. Amount to Date	% Disbursed	Undisbursed Amount	
RG-L1143		50,000,000	50,000,000	0		0	50,000,000	50,00	00,000	21,994,058.25	43.99%	28,005,941.75	
Aggregated		50,000,000	50,000,000	0		0	50,000,000	50,00	00,000	21,994,058.25	43.99%	28,005,941.75	
<b>Expense Categ</b>	ories by Loa	n Contract (	cumulative values)										
	Component 1:	Health respon	nse case detection and	d monitoring (Total cost	+-115\$10 millions) 1							sbursed Amount disbursed	
	Somponent 1.	Tieditii Tespoi	ise, case detection and	Thorntoning (Total Cost	(=03\$10 Hillions). T								
	С	omponent 2:	Transfers to vulnerable	populations (Total cost	t=US\$16 millions). 2								
		Compon	ent 3: Support for MSN	ME financing (Total cos	t=US\$24 millions). 3								
						0%	20%	40% 6	0%	80% 100	9%		

Please note that inactive indicators and outputs are not displayed; totals in the actual cost table may not match the sum of the cost of the outputs displayed, due to the cost of inactive outputs.



#### **RESULTS MATRIX**

#### **General Development Objectives**

General Development Objectives Nbr. 1: SUPPORT THE EASTERN CARIBBEAN COUNTRIES' RESPONSE TO THE HEALTH, SOCIAL AND ECONOMIC CONSEQUENCES OF THE CRISIS CAUSED BY THE COVID-19 CRISIS

Observation: This indicator will be calculated at the regional level. Since at the moment of the startup plan of this program the final combination of countries-components that will be present in CDB individual programs is undetermined, the baseline and target values will be calculated once CDB presents the first semi-annual report to the IDB. The indicator is constructed as an index, where the base value is 100. The end-of-project value of this indicator will be calculated by: (i) measuring this indicator for each of the countries that have an individual program with CDB which includes the corresponding health component; (ii) aggregating the values across all participant countries that comply with the criteria in (i); (iii) calculating the percentage change (in basic points) of this value with respect to its 2021 value (iv) adding (or substracting if negative) (iii) from 100.

	Indicator	Unit of Measure	Baseline	Baseline Year	Expected Year of Achievement		EOP 2024
1.0	Indicator 1: Confirmed new cases of COVID-19 per 10,000	Index	100	2021	2023	Р	60
	inhabitants in the countries benefited by the program.					Α	-
Details							

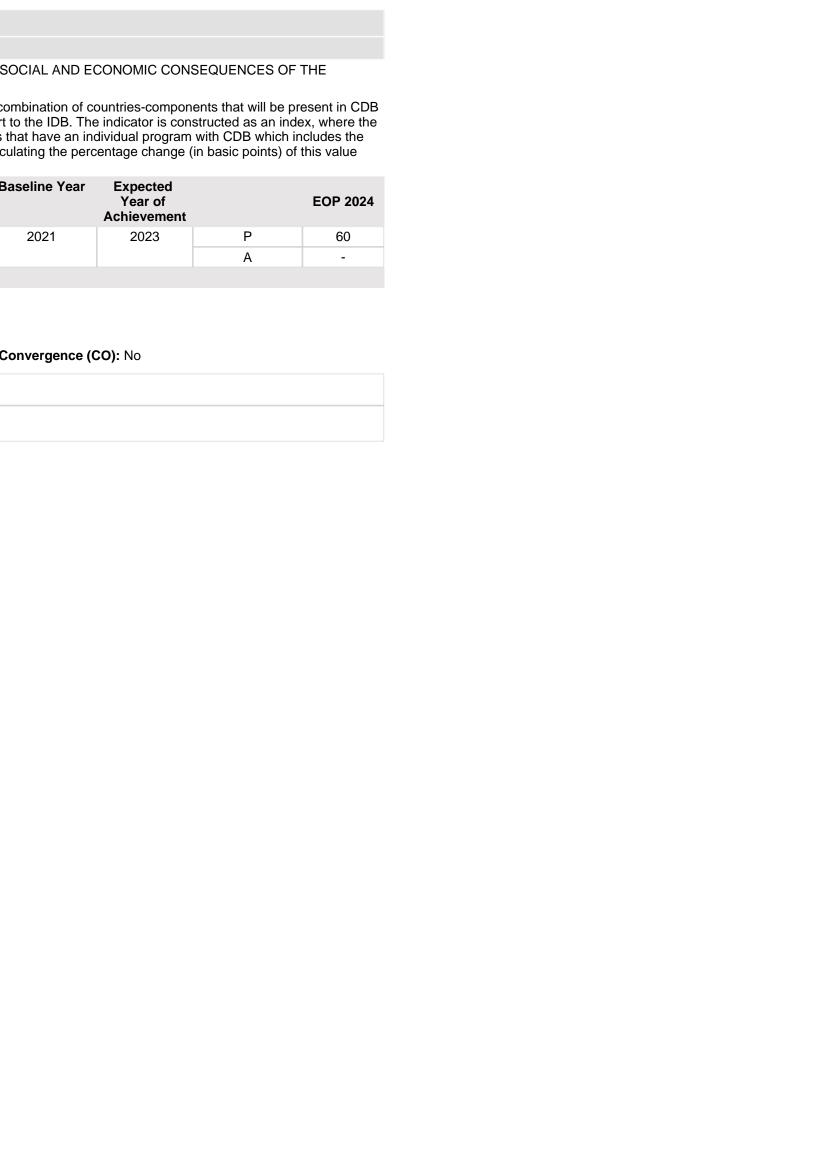
### **Means of Verification:**

#### Observations:

The General Development Objective indicator target is expected to be observed by the operation's "Fully Justified" date in Convergence (CO): No

Pro-Gender	No	Pro-Ethnicity	No	CRF indicator	

2



#### **RESULTS MATRIX**

#### **Specific Development Objectives**

Specific Development Objectives Nbr. 1: Specific objective 1: Contribute to the reduction of mortality and morbidity from COVID-19.

**Observation:** Indicator 1.1: This indicator will measure evolution of the aggregate daily capacity for testing in the countries benefited by this component. Indicator 1.2: The numerator is equal to the total number of COVID-19 Centers with adequate equipment and protocols in the country. The denominator is equal to the total number of health care facilities in the country.

	Indicator	Unit of Measure	Baseline	Baseline Year		2022	EOP 2024
1.0	Indicator 1: Number of daily tests the countries have the capacity to perform.	Number of tests	390	2021	Р	-	500
					Α	-	-
Details							

#### Details

Means of Verification:

**Observations:** 

**Evaluation Methodology: -**

<b>Pro-Gender</b> No	Pro-Ethnicity No	CRF indicator

		Indicator	Unit of Measure	Baseline	Baseline Year		2022	EOP 2024
	1.3	Indicator 2: Percentage of COVID-19 centers with adequate personal protective	%	59	2021	Р	-	75
		equipment and protocols for infection prevention and control.				Α	-	-
i	Dataila							

#### Details

Means of Verification:

**Observations:** 

**Evaluation Methodology: -**

Pro-Gender	No	Pro-Ethnicity	No	CRF indicator	
	<u>'</u>	<u>'</u>			

Specific Development Objectives Nbr. 2: Specific objective 2: Ensuring minimum levels of quality of life and health for vulnerable persons.

**Observation:** Indicator 2.1: The numerator is equal to the households receiving cash-based transfers that were not previously in other transfer rosters. The denominator is equal to the number of households facing crisis and emergency level of food insecurity prior to COVID-19. Indicator 2.2: The numerator is equal to the number of beneficiaries of component 2 of the project. The denominator is equal to the estimated ex-ante, equal percentage of the number of former active workers. This is equal to the estimated job loss for workers in the benefited countries.

		Indicator	Unit of Measure	Baseline	Baseline Year		2022	EOP 2024
2	2.0	Indicator 1: Share of households that receive special transfers who were not	%	0	2021	Р	-	15
		listed in the transfer programs' beneficiary rosters or information systems before COVID-19, averaged across benefited countries.				А	-	-

#### **Details**

**Means of Verification:** 

**Observations:** 

**Evaluation Methodology: -**

|--|

	Indicator	Unit of Measure	Baseline	Baseline Year		2022	EOP 2024
2.3	Indicator 2: Percentage of individuals who were formerly formal workers and lo		0	2021	Р	-	11.2
	their job due to the COVID-19 pandemic, that receive special transfers from the program, averaged across benefited countries.	е			А	-	-

## Details

Means of Verification:

Observations:

**Evaluation Methodology: -**

Specific Development Objectives Nbr. 3: Specific objective 3: Support the sustainability of Micro, Small and Medium-Sized Enterprises (MSMEs) and employment amid the crisis.

**Observation:** Indicator 1: This indicator measures the NPL ratio of loan portfolios of the participating IFI to the NPL of the total loans of the commercial banking system. The baseline is equal to 2,55 which is the result of dividing 40.6% by 15.9% with information from June 2020. It is expected that this ratio will be maintained by the end of the program. It is expected that at the end of the program CDB will also be able to report the NPL of the program portfolio in the participating IFIs. Indicator 2: This indicator will measure the aggregated value of MSME loans portfolio supported by the programme through special COVID-19 lines of credit in the participating financial institutions in all the countries that include this component in their respective program with CDB. Since these constitute new lines of credit, the baseline equal zero.

	Indicator	Unit of Measure	Baseline	Baseline Year		2022	<b>EOP 2024</b>
3.0	Indicator 1: NPL rate of loans in the portfolio of participating financial institutions	ratio	2.55	2021	Р	-	2.55
	in countries benefited by the program divided by the NPL rate of commercial banking system in such countries.				Α	-	-
D - 1 - 11 -							

#### Details

Means of Verification:

**Observations:** 

**Evaluation Methodology: -**

Pro-Gender	No	Pro-Ethnicity	No	CRF indicator						
	'	-	1							
	Indicator				Unit of Measure	Baseline	Baseline Year		2022	EOP 2024
3.3	Indicator 2 MSME acr	: Total value of po oss participating f	rtfolio of special C inancial institutions	OVID-19 lines of credit to finance in countries benefited by the	US\$MM	0	2021	Р	-	10.34

## Details

**Means of Verification:** 

**Observations:** 

**Evaluation Methodology: -**

program.

## **OUTPUTS: ANNUAL PHYSICAL AND FINANCIAL PROGRESS**

Component Nbr. 1 Component 1: Health response, case detection and monitoring (Total cost=US\$10 millions).

				PHYSICAL I	PROGRESS	FINANCIAL	PROGRESS
	Output	Unit of Measure		2022	EOP 2024	2022	EOP 2024
	Product 1: Amount destined to improve health response, case detection and monitoring across the	US\$ million	Р	5	10	5	10
1.01	countries benefited by the program.		P (a)	10	14.32	10	14.32
			А	1.54	1.54	1.54	1.54

## Component Nbr. 2 Component 2: Transfers to vulnerable populations (Total cost=US\$16 millions).

				PHYSICA	. PROGRESS	FINANCIAL	PROGRESS
	Output	Unit of Measure		2022	EOP 2024	2022	EOP 2024
	Product 2: Amount destined to provide transfers to vulnerable populations across the countries benefited	US\$	Р		16	8	16
2.01	by the program.		P (a)	1	25.28	13	25.28
			А	12.4	15.48	12.48	15.48

## Component Nbr. 3 Component 3: Support for MSME financing (Total cost=US\$24 millions).


				PHYSICAL	PROGRESS	FINANCIAL	PROGRESS
	Output	Unit of Measure		2022	EOP 2024	2022	EOP 2024
	Product 3: Amount destined for MSME financing across the countries benefited by the program	US\$ million	Р	12	24	12	24
3.01			P (a)	21	10.34	21	10.4
			А	4.97	4.97	4.97	4.97

<b>Total Cost</b>				
	Total Cost	Р	25	50
		P (a)	44	50
		А	18.99	21.99

## **CHANGES TO THE MATRIX**

Section	Name	Type of Change	Sub type	<b>Modified By</b>	Entered in System
Output	Product 1: Amount destined to improve health response, case detection and monitoring across the countries	Modify Output	Modify Financial EOP P(a) value - caused by a change in the Financial P(a).	SHAMARB	3/27/2023
	benefited by the program.		Modify Physical EOP P(a) value - caused by a change in the Physical P(a).	SHAMARB	3/27/2023
	Product 2: Amount destined to provide transfers to vulnerable populations across the countries benefited by	Modify Output	Modify Financial EOP P(a) value - caused by a change in the Financial P(a).	SHAMARB	3/27/2023
	the program.		Modify Physical EOP P(a) value - caused by a change in the Physical P(a).	SHAMARB	3/27/2023
	Product 3: Amount destined for MSME financing across the countries benefited by the program	Modify Output	Modify Financial EOP P(a) value - caused by a change in the Financial P(a).	SHAMARB	3/27/2023
			Modify Physical EOP P(a) value - caused by a change in the Physical P(a).	SHAMARB	3/27/2023

0



## RISKS AND PLANNED RESPONSES

Risk ID		Risk Status	Risk Taxonomy			
		Materialized	Goods, and Services			
	Response Actions					
1		Management Strategy	Status			
	1.01	MITIGATE	ACTIVE			

Ris	sk ID		Risk Taxonomy					
			Materialized	Planning				
		Response Actions						
		2.01	Management Strategy	Status				
	2		MITIGATE	ACTIVE				
	_							
		2.02	Management Strategy	Status				
			MITIGATE	ACTIVE				

Constant and billion				
Sustainability				
Response Actions  Management Strategy Status				
Status				
ACTIVE				

Risk ID		Risk Status	Risk Taxonomy				
		Materialized	Institutional Environment				
	Response Actions						
4		Management Strategy	Status				
	4						

## **IMPLEMENTATION STATUS AND LEARNING**

**Lesson Learned - Categories** 

Others - Fiduciary Dimensions