



AR Socio-Economic Inclusion In Rural Areas (P106685)

LATIN AMERICA AND CARIBBEAN | Argentina | Agriculture Global Practice | IBRD/IDA | Investment Project Financing | FY 2015 | Seq No: 3 | ARCHIVED on 29-Nov-2016 | ISR25787 |

Implementing Agencies: UCAR

Key Dates

Key Project Dates

Bank Approval Date:11-Jun-2015 Planned Mid Term Review Date:12-Mar-2018 Original Closing Date:28-Feb-2021 Effectiveness Date:07-Apr-2016 Actual Mid-Term Review Date:--Revised Closing Date:28-Feb-2021

Project Development Objectives

Project Development Objective (from Project Appraisal Document)

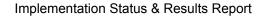
To increase the socio-economic inclusion of rural poor (small producers, indigenous people, and rural workers) by: (a) strengthening their organizational, planning and management capacity to achieve poverty-reduction goals; (b) improving their access to communityinfrastructure and services; and (c) piloting a new model for developing sustainable access to markets.

Has the Project Development Objective been changed since Board Approval of the Project Objective? No

Components

Name		
Component 1: Capacity Development:(Cost \$13.83 M)		
Component 2: Rural Livelihood:(Cost \$43.00 M)		
Component 3: Access to Markets:(Cost \$16.27 M)		
Component 4: Project Management:(Cost \$3.27 M)		
Overall Ratings		
	But is a Butier	

Name	Previous Rating	Current Rating
Progress towards achievement of PDO	Satisfactory	Satisfactory
Overall Implementation Progress (IP)	Satisfactory	Moderately Satisfactory
Overall Risk Rating	Moderate	Moderate



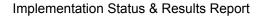
Implementation Status and Key Decisions

This report follows the supervision mission carried out in September 2016.

The project was approved by the Bank's Board on June 11, 2015, signed on December 9, 2015 and became effective on April 7, 2016. Implementation delays are increasing due to the slow process of preparing participation agreements with Provincial Governments for signing, a condition for financing field activities.

Important advances in parallel include the preparation of provincial strategic plans, to guide implementation, and the organization of provincial implementation teams.

The next supervision mission is scheduled for March 2017.



Risks

Systematic Operations Risk-rating Tool

Risk Category	Rating at Approval	Previous Rating	Current Rating
Political and Governance	Substantial	 Substantial 	Substantial
Macroeconomic	Moderate	 Substantial 	Substantial
Sector Strategies and Policies	Moderate	Moderate	Moderate
Technical Design of Project or Program	Moderate	Moderate	Moderate
Institutional Capacity for Implementation and Sustainability	Moderate	Moderate	Moderate
Fiduciary	Moderate	Moderate	Moderate
Environment and Social	Moderate	Moderate	Moderate
Stakeholders	Moderate	Moderate	Moderate
Other			
Overall	Moderate	Moderate	Moderate

Results

Project Development Objective Indicators

► Community organizations functional 12 months after subproject completion (Number, Custom)					
	Baseline	Actual (Previous)	Actual (Current)	End Target	
Value	0.00	0.00	0.00	250.00	



The World Bank

AR Socio-Economic Inclusion In Rural Areas (P106685)

Date	11-Jun-2015	06-Apr-2016	24-Oct-2016	28-Feb-2022

► Share of results achieved for Rural Investment Subprojects (Percentage, Custom)

Value 0.00 0.00 70.00 Date 11-Jun-2015 24-Oct-2016 28-Feb-2021		Baseline	Actual (Previous)	Actual (Current)	End Target
Date 11-Jun-2015 24-Oct-2016 28-Feb-2021	Value	0.00		0.00	70.00
	Date	11-Jun-2015		24-Oct-2016	28-Feb-2021


► Increase in gross value (Quantity x Price) of sales for Productive Alliance Subprojects. (Percentage, Custom)

	Baseline	Actual (Previous)	Actual (Current)	End Target
Value	0.00	0.00	0.00	30.00
Date	11-Jun-2015	06-Apr-2016	24-Oct-2016	28-Feb-2021

► Rural Investment and Productive Alliance subprojects operational and/or maintained 12 months after their completion. (Percentage, Custom)

Baseline	Actual (Previous)	Actual (Current)	End Target
0.00		0.00	70.00
11-Jun-2015		24-Oct-2016	28-Feb-2022
	0.00	0.00	0.00 0.00

► Direct project beneficiaries (Number, Core)





	Baseline	Actual (Previous)	Actual (Current)	End Target
Value	0.00	0.00	0.00	50000.00
Date	11-Jun-2015	06-Apr-2016	24-Oct-2016	28-Feb-2021
Female beneficiarie	es (Percentage, Core Supplement)			
	Baseline	Actual (Previous)	Actual (Current)	End Target

	Dasenne		Actual (Current)	
Value	0.00	0.00	0.00	50.00

Overall Comments

Yearly targets re-programmed to take into account project implementation delay. Overall targets unchanged.

Intermediate Results Indicators

► Component One - Indicator 1: Community organizations created or strengthened by the Project (Number, Custom)				
	Baseline	Actual (Previous)	Actual (Current)	End Target
Value	0.00	0.00	0.00	300.00
Date	11-Jun-2015	06-Apr-2016	24-Oct-2016	28-Feb-2021

Component One - Indicator 2: Subproject proposals considered eligible for financing (over total of proposal presented) (Percentage, Custom)

	Baseline	Actual (Previous)	Actual (Current)	End Target
Value	0.00	0.00	0.00	80.00
Date	11-Jun-2015	06-Apr-2016	24-Oct-2016	28-Feb-2021

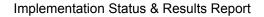


Component Two- Indicator 1: Community Subprojects completed (Number, Custom)							
	Baseline Actual (Previous) Actual (Current) End T						
Value	0.00	0.00	0.00	200.00			
Date	11-Jun-2015	06-Apr-2016	24-Oct-2016	28-Feb-2021			

Component Two - Indicator 2: Indigenous Peoples Community Subprojects completed (Number, Custom)						
	Baseline Actual (Previous) Actual (Current) E					
Value	0.00	0.00	0.00	75.00		
Date	11-Jun-2015	06-Apr-2016	24-Oct-2016	28-Feb-2021		

► Component Two - Indicator 3: Families benefited with at least one Rural Investment Subproject (of which % of female-headed family and youth-headed families) (Number, Custom)							
	Baseline Actual (Previous) Actual (Current) End						
Value	0.00	0.00	0.00	9000.00			
Date	11-Jun-2015	06-Apr-2016	24-Oct-2016	28-Feb-2021			

Component Three - Indicator 1: Productive Alliances financed (Number, Custom)						
	Baseline	Actual (Previous)	Actual (Current)	End Target		
Value	0.00	0.00	0.00	40.00		
Date	11-Jun-2015		24-Oct-2016	28-Feb-2021		





► Component Three - Indicator 2: Producer families linked to markets through productive alliances (Number, Custom)							
	Baseline	Actual (Previous)	Actual (Current)	End Target			
Value	0.00	0.00	0.00	1000.00			
Date	11-Jun-2015	06-Apr-2016	24-Oct-2016	28-Feb-2021			

 Component Three - Indicator 3: Productive Alliances capable of starting a second productive cycle without financial support (Number, Custom) 								
	Baseline Actual (Previous) Actual (Current)							
Value	0.00	0.00	0.00	75.00				
Date	11-Jun-2015	06-Apr-2016	24-Oct-2016	28-Feb-2021				

Overall Comments

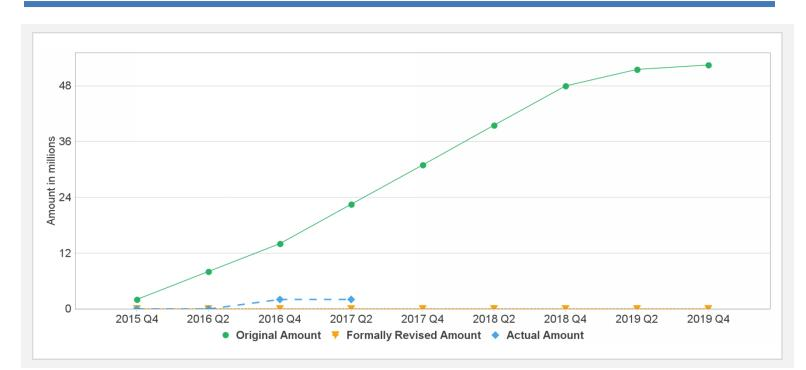
Data on Financial Performance

Disbursements (by loan)

Project	Loan/Credit/TF	Status	Currency	Original	Revised	Cancelled	Disbursed	Undisbursed	Disbu	irsed
P106685	IBRD-80930	Effective	USD	52.50	52.50	0.00	2.13	50.37		4%
Key Dates (by Ioan)										
Project	Loan/Credit/TF	Status	Approval Dat	te Signir	ng Date	Effectiveness [Date Orig.	Closing Date	Rev. Closing Date	9
P106685	IBRD-80930	Effective	11-Jun-2015	09-De	ec-2015	07-Apr-2016	28-Fe	b-2021	28-Feb-2021	

Cumulative Disbursements

The World Bank AR Socio-Economic Inclusion In Rural Areas (P106685)



Restructuring History

There has been no restructuring to date.

Related Project(s)

There are no related projects.