

Report No: ISR7819

Implementation Status & Results Honduras

Honduras Water and Sanitation Sector Modernization Project (P103881)

Operation Name: Honduras Water and Sa (P103881)	Implementation	Seq.No: 12	Status: ARCHIVED	Archive Date:	27-Sep-2012	
	Country: Honduras	Approval F	Y: 2007			
Product Line: IBRD/IDA	Region: LATIN AMERICA AND CARIBBEAN	Lending Ins	strument: Specific	Investment Loan		
Implementing Agency(ies):						

Key Dates

1107 = 11100				
Board Approval Date	21-Jun-2007	Original Closing Date 31-Dec-2013	Planned Mid Term Review Date 31-May-2011	Last Archived ISR Date 14-Feb-2012
Effectiveness Date	22-Feb-2008	Revised Closing Date 31-Dec-2013	Actual Mid Term Review Date 31-May-2011	

Project Development Objectives

Project Development Objective (from Project Appraisal Document)

The project development objectives are: (a) to improve the sustainability, efficiency, and reliability of the Recipient's WSS services in eligible municipalities; and (b) to improve the performance of the Recipient's national WSS sector institutions in the exercise of their respective roles in conformity with the WSS Sector Framework Law.

Has the Project Development Objective been changed since Board Approval of the Project?

Component(s)

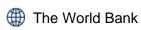
Component Name	Component Cost
Component 1: Support to medium-size municipalities to create autonomous service providers and invest in efficiency, rehabilitation,	21.20
Component 2: Tegucigalpa Non-Revenue Water Reduction	4.50
Component 3: Institutional strengthening of national and regional sector institutions	7.20
Component 4: Project management	1.60

Overall Ratings

	Previous Rating	Current Rating
Progress towards achievement of PDO	Moderately Satisfactory	Moderately Satisfactory
Overall Implementation Progress (IP)	Moderately Satisfactory	Moderately Satisfactory
Overall Risk Rating		

Implementation Status Overview

The Project's progress towards the PDO continues to be generally satisfactory and it is well into implementation. Atthispoint, all Project funds have been committed and disbursements need to accelerate to reach projections. Up to date, US\$16.3Mhavebeendisbursed.



The Project is currently supporting six municipal utilities and one regional water utility(Mancomunidad)isexpected to become operational in September. Efforts have continued in strengthening municipal service providers. Significantworkshavefinalized in Siguatepeque, Comayagua, Choloma and Puerto Cortes. Besides, technical assistance forthemunicipalitiescontinuesmoving forward; most of the basic tools are finalized and the final phase of investments are expected to start soon.

Theexecution of the performance-based contract for Tegucigalpa Non-Revenue Water Reduction has started; the firstphase (diagnostic and designs) is nearly completed, and the contractor has presented the final optimized plan for the works which are expected to start in the coming months.

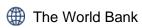
Under the Institutional Strengthening component, ERSAPS continues working onbenchmarkingactivities fortheutilities, while CONASA is reviewing the Financial Policy for the WSS sector; most consultancies thatform part of the TA forthetransfer/decentralization in Tegucigalpa are completed, although the date, modality and financing of anactualtransfer are stillunclear.

Locations

Country	First Administrative Division	Location	Planned	Actual
Honduras	Departmento de Francisco Morazan	Tegucigalpa		

Results

Indicator Name	Core	Unit of Measure		Baseline	Current	End Target
6 of the WSS utilities reach cost recovery (ratio total revenue / total operative cost equal to one).		Number	Value	4.00	5.00	6.00
			Date	31-Dec-2006	08-Jun-2012	30-Oct-2013
			Comments	Baseline's date ranges from 2008 to 2009.		
At least 5 of the WSS utilities increase their service continuity rating by one category defined by ERSAP#s performance indicators (note: definition on the Category A, B, C, and D		Number	Value	0.00	1.00	5.00
			Date	31-Dec-2009	08-Jun-2012	30-Oct-2013
			Comments			
on service continuit						
At least 50% of the SANAA systems financed		Percentage	Value	0.00	100.00	50.00
under the Project are transferred to the			Date	18-May-2007	08-Jun-2012	30-Oct-2013
municipalities.			Comments			
CONASA issues the new financial policy of the		Text	Value	No	No	Yes
sector.			Date	18-May-2007	08-Jun-2012	30-Oct-2013
			Comments		The Financing Policy is under review by CONASA	



Number of other water service providers that	X	Number	Value	0.00	6.00	
the project is supporting			Date	18-May-2007	08-Jun-2012	30-Oct-2013
			Comments			
Intermediate Results Indicators						
Indicator Name	Core	Unit of Measure		Baseline	Current	End Target
Piped household water connections that are		Number	Value	0.00	1508.00	2000.00
benefiting from rehabilitation works undertaken	X	T CONTROL	Date	18-May-2007	08-Jun-2012	30-Oct-2013
by the project			Comments	10 May 2007	00 0011 2012	00 000 2010
At least 6 design proposals of autonomous		Number	Value	0.00	7.00	6.00
service providers approved by ERSAPS.			Date	18-May-2007	08-Jun-2012	30-Oct-2013
			Comments	, .	-	
5 of the WSS utilities increase by 20% the ratio of revenues per volumetric unit of water produced.		Number	Value	0.00	5.00	5.00
			Date	18-May-2007	08-Jun-2012	30-Oct-2013
			Comments	-		
Number of active connections in service area.		Number	Value	28328.00	29841.00	37750.00
			Date	18-May-2007	08-Jun-2012	30-Oct-2013
			Comments			
Percentage increase of collection per cubic		Percentage	Value	0.00	17.00	20.00
meter of supplied water to the project area.			Date	18-May-2007	08-Jun-2012	30-Oct-2013
			Comments			
SANAA / Tegucigalpa has complied with legal		Text	Value	No	No	Yes
requirements for transfer to municipality.			Date	18-May-2007	08-Jun-2012	30-Oct-2013
			Comments			
SANAA has at least one regional unit operating		Text	Value	No	No	Yes
under the new model.			Date	18-May-2007	08-Jun-2012	30-Oct-2013
			Comments			
ndicators regarding utilities' performance are		Text	Value	No	Yes	Yes
published by ERSPAS.			Date	18-May-2007	08-Jun-2012	30-Oct-2013
			Comments			
At leat 5 utilities have published their financial		Number	Value		7.00	5.00
statements in a Website.			Date	18-May-2007	08-Jun-2012	30-Oct-2013
			Comments	Not available.		



Cumulative percentage of disbursement Percentage Value 0.00 55.00 100.00 targeted according to disbursement plan is met. 18-May-2007 08-Jun-2012 30-Oct-2013 Date Comments Number of people in urban areas (covering Number Value 0.00 1536.00 10000.00 semi-urban or small urban areas) provided with 18-May-2007 08-Jun-2012 30-Oct-2013 Date access to improved sanitation under the Comments project.

Data on Financial Performance (as of 30-Jul-2012)

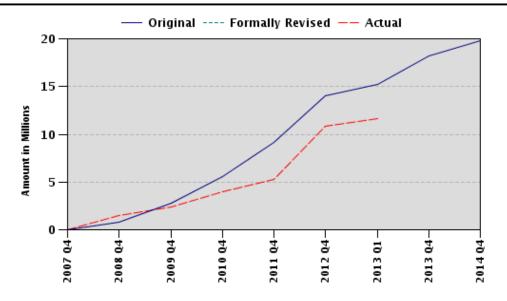
Financial Agreement(s) Key Dates

Project	Ln/Cr/Tf	Status	Approval Date	Signing Date	Effectiveness Date	Original Closing Date	Revised Closing Date
P103881	IDA-43350	Effective	21-Jun-2007	16-Nov-2007	22-Feb-2008	31-Dec-2013	31-Dec-2013

Disbursements (in Millions)

Project	Ln/Cr/Tf	Status	Currency	Original	Revised	Cancelled	Disbursed	Undisbursed	% Disbursed
P103881	IDA-43350	Effective	XDR	19.80	19.80	0.00	11.69	8.11	59.00

Disbursement Graph



Report No: ISR7819



None

Restructuring History

There has been no restructuring to date.

Related Projects

There are no related projects.

Report No: ISR7819