



Integrated Growth Poles and Corridor Project 2 (P113971)

AFRICA | Madagascar | Trade & Competitiveness Global Practice | IBRD/IDA | Investment Project Financing | FY 2015 | Seq No: 3 | ARCHIVED on 28-Jun-2016 | ISR24161 |

Implementing Agencies: National Project Secretariat

Key Dates

Key Project Dates

Bank Approval Date:18-Dec-2014 Planned Mid Term Review Date:03-Feb-2017 Original Closing Date:30-Sep-2019 Effectiveness Date:09-Mar-2015 Actual Mid-Term Review Date:--Revised Closing Date:30-Sep-2019

Project Development Objectives

Project Development Objective (from Project Appraisal Document) The Project Development Objective is to contribute to increased economic opportunities and access to enabling infrastructure services, as measured by an increase in jobs and formal firms, in Targeted Regions. The Program objective of the Series of Projects (SOP) is the same as the PDO of this Project.

Has the Project Development Objective been changed since Board Approval of the Project Objective? No

Components

Name

COMPONENT 1: STRENGTHENING THE ENABLING ENVIRONMENT FOR ENTREPRENEURSHIP AND INVESTMENT: (Cost \$11.00 M)

COMPONENT 2:SECTOR BASED GROWTH IN THE ATSIMO-ANDREFANA, ANOSY AND DIANA REGIONS:(Cost \$35.50 M)

COMPONENT 3: PROJECT IMPLEMENTATION, M&E, SAFEGUARDS, IMPACT EVALUATION: (Cost \$3.50 M)

Overall Ratings

| Name | Previous Rating | Current Rating |
|--------------------------------------|-----------------|----------------|
| Progress towards achievement of PDO | Satisfactory | Satisfactory |
| Overall Implementation Progress (IP) | Satisfactory | Satisfactory |
| Overall Risk Rating | Moderate | Moderate |



Implementation Status and Key Decisions

Implementation: Project disbursement has recently picked up momentum and is currently on track.

Business Environment: The Investment Climate / Doing Business reform program continues to progress, albeit slower than expected. The Project has succeeded to achieve positive results in the area of commercial justice reforms, as a result of a focused TA support to the Ministry of Justice. However, given that the Investment Climate Steering Committee (CCRCA) is not operational yet, a priority IC reform agenda for 2016 has not been approved. **Agribusiness**: Overall good progress has been made despite some delays due to insufficient coordination and delays in implementing the pre-agreed approach as to the mode of intervention for the different value chains. The Cotton value chain still poses a risk in term of results due to the uncertainties linked to the production of cotton seeds (Atsimo-Andrefana Growth pole). Similarly there are risks for the renewal and production of quality cocoa seeds (Diana Growth Pole). These challenges will require strengthening of research capacities linked to both value chains, in partnership with FOFIFA. It is still critical that the Government adopt a strategy for the cotton sector and provide capacity support to the cotton platform and for the enforcement of regulations. Detailed actions plans have been developed for both the Cotton and Cocoa value chains.

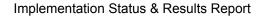
Tourism: The Project continues to engage in successful support of the tourism sector and identification of a strategic partnership to Air Madagascar. Key advisory positions are currently in the process of recruitment.

Improving services delivery and shared infrastructure: The Project has displayed consistent progress on fast-tracking infrastructure works contracts/activities, which represent 38% of total Project. (US\$19 million).

Risks

Systematic Operations Risk-rating Tool

| Risk Category | Rating at Approval | Previous Rating | Current Rating |
|---|--------------------|-----------------|----------------|
| Political and Governance | | Substantial | Substantial |
| Macroeconomic | | Low | Moderate |
| Sector Strategies and Policies | | Moderate | Moderate |
| Technical Design of Project or Program | | Moderate | Moderate |
| Institutional Capacity for Implementation and Sustainability | | Low | Low |





The World Bank Integrated Growth Poles and Corridor Project 2 (P113971)

Fiduciary Moderate Moderate ---Environment and Social Moderate Moderate --Stakeholders Low Low ___ Other ---------Overall --- Moderate Moderate

Results

Project Development Objective Indicators

▶ Number of formal jobs created in the targeted poles (Number, Custom)

| | Baseline | Actual (Previous) | Actual (Current) | End Target |
|-------|-------------|-------------------|------------------|-------------|
| Value | 3257.00 | 4339.00 | 1317.00 | 8000.00 |
| Date | 31-Dec-2013 | 13-Nov-2015 | 13-May-2016 | 31-Dec-2018 |

Comments

Observations for 2015 figures:

1. In Diana, the increase mainly pertains to +1879 new jobs declared in agriculture sector and related activities and 762 in tourism related areas

2. In Atsimo Andrefana, newly created jobs are mostly in services and trade sectors

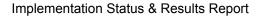
In Anosy, the drop is explained by a massive exit in the sisal sector, following the current drought, as well as staff cutbacks in tourism sector.

▲ Of which in the Diana region (Number, Custom Breakdown)

| | Baseline | Actual (Previous) | Actual (Current) | End Target |
|-------|-------------|-------------------|------------------|-------------|
| Value | 1528.00 | 3470.00 | 790.00 | 4000.00 |
| Date | 31-Dec-2013 | 13-Nov-2015 | 13-May-2016 | 31-Dec-2018 |

> Of which in tourism (Number, Custom Breakdown)

| | Baseline | Actual (Previous) | Actual (Current) | End Target |
|-------|----------|-------------------|------------------|------------|
| Value | 492.00 | 403.00 | 98.00 | 600.00 |





The World Bank

Integrated Growth Poles and Corridor Project 2 (P113971)

| Date | 31-Dec-2013 | 13-Nov-2015 | 13-May-2016 | 31-Dec-2018 |
|------|-------------|-------------|-------------|-------------|
| | | | | |

▲ Of which in Atsimo-Andrefana region (Number, Custom Breakdown)

| | Baseline | Actual (Previous) | Actual (Current) | End Target |
|-------|-------------|-------------------|------------------|-------------|
| Value | 335.00 | | 342.00 | 2500.00 |
| Date | 31-Dec-2013 | | 13-May-2016 | 31-Dec-2018 |

> In which in tourism (Number, Custom Breakdown)

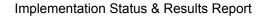
| | Baseline | Actual (Previous) | Actual (Current) | End Target |
|-------|-------------|-------------------|------------------|-------------|
| Value | 79.00 | 77.00 | 37.00 | 500.00 |
| Date | 31-Dec-2013 | 13-Nov-2015 | 13-May-2016 | 31-Dec-2018 |

▲ Of which in Anosy region (Number, Custom Breakdown)

| | Baseline | Actual (Previous) | Actual (Current) | End Target |
|-------|-------------|-------------------|------------------|-------------|
| Value | 1394.00 | 372.00 | 215.00 | 1500.00 |
| Date | 31-Dec-2013 | 13-Nov-2015 | 13-May-2016 | 31-Dec-2018 |

► Number of formal businesses newly registered in the target poles (Number, Custom)

| | Baseline | Actual (Previous) | Actual (Current) | End Target |
|-------|-------------|-------------------|------------------|-------------|
| Value | 1542.00 | 2048.00 | 743.00 | 2080.00 |
| Date | 31-Dec-2013 | 13-Nov-2015 | 13-May-2016 | 31-Dec-2018 |





Comments

DIANA: Figures for 2015 include 8% of companies and 92% of individual enterprises, of which: 614 (Nosy Be), 256 (Ambanja), 689 (Ambilobe) and 612 (Diégo I&II). ATSIMO-ANDREFANA: Figures for 2015 include 42 companies (13%) and 282 individual enterprises (87%).

ANOSY REGION: Figures for 2015 are composed by 47 new companies and others (8.5%) and 506 new individual enterprises (91.5%)

▲ Of which in Atsimo-Andrefana region (Number, Custom Breakdown)

| | Baseline | Actual (Previous) | Actual (Current) | End Target |
|-------|-------------|-------------------|------------------|-------------|
| Value | 130.00 | | 100.00 | 230.00 |
| Date | 31-Dec-2013 | | 13-May-2016 | 31-Dec-2018 |

▲ Of which in Anosy region (Number, Custom Breakdown)


| | Baseline | Actual (Previous) | Actual (Current) | End Target |
|-------|-------------|-------------------|------------------|-------------|
| Value | 383.00 | 304.00 | 123.00 | 550.00 |
| Date | 31-Dec-2013 | 13-Nov-2015 | 13-May-2016 | 31-Dec-2018 |

▲ Of which in Diana region (Number, Custom Breakdown)

| | Baseline | Actual (Previous) | Actual (Current) | End Target |
|-------|-------------|-------------------|------------------|-------------|
| Value | 1029.00 | | 520.00 | 1300.00 |
| Date | 31-Dec-2013 | | 13-May-2016 | 31-Dec-2018 |

Direct project beneficiaries (Number, Core)

| | Baseline | Actual (Previous) | Actual (Current) | End Target |
|-------|-------------|-------------------|------------------|-------------|
| Value | 0.00 | 348.00 | 432.00 | 172000.00 |
| Date | 31-Dec-2014 | 13-Nov-2015 | 13-May-2016 | 31-Dec-2018 |





Comments

176 persons were trained in Tourism sector in both Poles. In addition, 256 farmers were trained in Anosy on pink pepper techniques No training held yet for Q1 2016

▲ Of which people provided with improved water sources under the project (Number, Custom Breakdown)

| | Baseline | Actual (Previous) | Actual (Current) | End Target |
|-------|-------------|-------------------|------------------|-------------|
| Value | 0.00 | | 0.00 | 65000.00 |
| Date | 31-Dec-2014 | | 13-May-2016 | 31-Dec-2018 |

▲ Of which people provided with access to regular solid waste collection under the project (Number, Custom Breakdown)

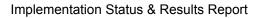
| | Baseline | Actual (Previous) | Actual (Current) | End Target |
|-------|-------------|-------------------|------------------|-------------|
| Value | 0.00 | 0.00 | 0.00 | 80000.00 |
| Date | 31-Dec-2014 | 13-Nov-2015 | 13-May-2016 | 31-Dec-2018 |

▲ Female beneficiaries (Percentage, Core Supplement)

| | Baseline | Actual (Previous) | Actual (Current) | End Target |
|-------|----------|-------------------|------------------|------------|
| Value | 0.00 | 0.00 | 0.00 | 50.00 |

Overall Comments

Intermediate Results Indicators





| Number of reforms (Number, Custom) | |
|------------------------------------|--|
|------------------------------------|--|

| | Baseline | Actual (Previous) | Actual (Current) | End Target |
|-------|-------------|-------------------|------------------|-------------|
| Value | 0.00 | 0.00 | 0.00 | 8.00 |
| Date | 31-Dec-2014 | 13-Nov-2015 | 13-May-2016 | 31-Dec-2018 |

Of which reforms related to tax simplification (Number, Custom Breakdown)

| | Baseline | Actual (Previous) | Actual (Current) | End Target |
|-------|-------------|-------------------|------------------|-------------|
| Value | 0.00 | 0.00 | 0.00 | 2.00 |
| Date | 31-Dec-2014 | 13-Nov-2015 | 13-May-2016 | 31-Dec-2018 |

▲ Of which reforms related to commercial disputes (Number, Custom Breakdown)

| | Baseline | Actual (Previous) | Actual (Current) | End Target |
|-------|-------------|-------------------|------------------|-------------|
| Value | 0.00 | 0.00 | 0.00 | 2.00 |
| Date | 31-Dec-2014 | 13-Nov-2015 | 13-May-2016 | 31-Dec-2018 |

▲ Of which IC reforms (Number, Custom Breakdown)

| | Baseline | Actual (Previous) | Actual (Current) | End Target |
|-------|-------------|-------------------|------------------|-------------|
| Value | 0.00 | | 0.00 | 4.00 |
| Date | 31-Dec-2014 | | 13-May-2016 | 31-Dec-2018 |



► Increase in the number of wage jobs in the target corridors in the target poles (Percentage, Custom)

| | Baseline | Actual (Previous) | Actual (Current) | End Target |
|-------|-------------|-------------------|------------------|-------------|
| Value | 0.00 | 0.00 | 0.00 | 10.00 |
| Date | 31-Dec-2014 | 13-Nov-2015 | 13-May-2016 | 31-Dec-2018 |

▲ Of which in Atsimo-Andrefana region (Percentage, Custom Breakdown)

| | Baseline | Actual (Previous) | Actual (Current) | End Target |
|-------|-------------|-------------------|------------------|-------------|
| Value | 0.00 | | 0.00 | 10.00 |
| Date | 31-Dec-2014 | | 13-May-2016 | 31-Dec-2018 |

▲ Of which in the Diana region (Percentage, Custom Breakdown)

| | Baseline | Actual (Previous) | Actual (Current) | End Target |
|-------|-------------|-------------------|------------------|-------------|
| Value | 0.00 | 0.00 | 0.00 | 10.00 |
| Date | 31-Dec-2014 | 13-Nov-2015 | 13-May-2016 | 31-Dec-2018 |

> Of which in Anosy Region (Percentage, Custom Supplement)

| | Baseline | Actual (Previous) | Actual (Current) | End Target |
|-------|----------|-------------------|------------------|------------|
| Value | 681.00 | | 0.00 | |



Date

31-Dec-2014

31-Dec-2018

13-May-2016

► Annual municipal revenues collected in the target poles (Amount(USD), Custom) Baseline Actual (Previous) Actual (Current) End Target Value 3074.00 - 1155.00 4050.00

▲ Of which in Anosy region (Amount(USD), Custom Breakdown)

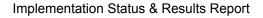
| | Baseline | Actual (Previous) | Actual (Current) | End Target |
|-------|-------------|-------------------|------------------|-------------|
| Value | 681.00 | | 211.00 | 850.00 |
| Date | 31-Dec-2013 | | 13-Nov-2015 | 31-Dec-2018 |

▲ Of which in Atsimo-Andrefana region (Amount(USD), Custom Breakdown)

| | Baseline | Actual (Previous) | Actual (Current) | End Target |
|-------|-------------|-------------------|------------------|-------------|
| Value | 929.00 | 719.00 | 331.00 | 1350.00 |
| Date | 31-Dec-2013 | 13-Nov-2015 | 13-May-2016 | 31-Dec-2018 |

▲ Of which in the Diana region (Amount(USD), Custom Breakdown)

| | Baseline | Actual (Previous) | Actual (Current) | End Target |
|-------|-------------|-------------------|------------------|-------------|
| Value | 1464.00 | 569.00 | 613.00 | 1850.00 |
| Date | 31-Dec-2013 | 13-Nov-2015 | 13-May-2016 | 31-Dec-2018 |





| ► Roads Rehabilitated (Kilometers, Custom) | | | | | |
|--|-------------|-------------------|------------------|-------------|--|
| | Baseline | Actual (Previous) | Actual (Current) | End Target | |
| Value | 0.00 | 0.00 | 0.00 | 12.00 | |
| Date | 31-Dec-2014 | 13-Nov-2015 | 13-May-2016 | 31-Dec-2018 | |

▲ Of which non rural (Kilometers, Custom Breakdown)

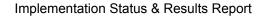
| | Baseline | Actual (Previous) | Actual (Current) | End Target |
|-------|-------------|-------------------|------------------|-------------|
| Value | 0.00 | | 0.00 | 12.00 |
| Date | 31-Dec-2014 | | 13-May-2016 | 31-Dec-2018 |

> Passengers traffic, including tourists by air or sea per annum in target poles (Number, Custom)

| | Baseline | Actual (Previous) | Actual (Current) | End Target |
|-------|-------------|-------------------|------------------|-------------|
| Value | 262653.00 | | 48000.00 | 325000.00 |
| Date | 31-Dec-2013 | | 13-May-2016 | 31-Dec-2018 |

▲ Of which in Atsimo-Andrefana region (Number, Custom Breakdown)

| | Baseline | Actual (Previous) | Actual (Current) | End Target |
|-------|-------------|-------------------|------------------|-------------|
| Value | 58477.00 | | 9800.00 | 75000.00 |
| Date | 31-Dec-2013 | | 13-May-2016 | 31-Dec-2018 |





▲ Of which in the Diana region (Number, Custom Breakdown)

| | Baseline | Actual (Previous) | Actual (Current) | End Target |
|-------|-------------|-------------------|------------------|-------------|
| Value | 204176.00 | | 38000.00 | 250000.00 |
| Date | 31-Dec-2013 | | 13-May-2016 | 31-Dec-2018 |

▶ Hotel rooms for establishments in the target poles (Number, Custom)

| | Baseline | Actual (Previous) | Actual (Current) | End Target |
|-------|-------------|-------------------|------------------|-------------|
| Value | 4694.00 | 4880.00 | 4977.00 | 5150.00 |
| Date | 31-Dec-2013 | 13-Nov-2015 | 13-May-2016 | 31-Dec-2018 |

▲ Of which in Atsimo-Andrefana region (Number, Custom Breakdown)

| | Baseline | Actual (Previous) | Actual (Current) | End Target |
|-------|-------------|-------------------|------------------|-------------|
| Value | 1465.00 | | 1563.00 | 1700.00 |
| Date | 31-Dec-2013 | | 13-May-2016 | 31-Dec-2018 |

Of which in the Diana region (Number, Custom Breakdown)

| | Baseline | Actual (Previous) | Actual (Current) | End Target |
|-------|-------------|-------------------|------------------|-------------|
| Value | 3229.00 | | 3414.00 | 3450.00 |
| Date | 31-Dec-2013 | | 13-May-2016 | 31-Dec-2018 |



▶ Export value for the selected crops in the target poles (Amount(USD), Custom)

| | Baseline | Actual (Previous) | Actual (Current) | End Target |
|-------|-------------|-------------------|------------------|-------------|
| Value | 3060000.00 | | | 46000000.00 |
| Date | 31-Dec-2013 | | | 31-Dec-2018 |

▲ Of which in Atsimo-Andrefana region (cotton and sea cucumber) (Amount(USD), Custom Breakdown)

| | Baseline | Actual (Previous) | Actual (Current) | End Target |
|-------|-------------|-------------------|------------------|-------------|
| Value | 900000.00 | | | 1800000.00 |
| Date | 31-Dec-2013 | | | 31-Dec-2018 |

▲ Of which in the Diana region (cocoa, cashew, ylang ylang) (Amount(USD), Custom Breakdown)

| | Baseline | Actual (Previous) | Actual (Current) | End Target |
|-------|-------------|-------------------|------------------|-------------|
| Value | 21600000.00 | | | 28000000.00 |
| Date | 31-Dec-2013 | | | 31-Dec-2018 |

► Increase in revenues from target cash crop production for smallholders in the target corridors in the target poles (Percentage, Custom)

| | Baseline | Actual (Previous) | Actual (Current) | End Target |
|-------|-------------|-------------------|------------------|-------------|
| Value | 0.00 | | | 7.00 |
| Date | 31-Dec-2013 | | | 31-Dec-2018 |



Local Governance Index in the Jetted municipalities (Percentage, Custom) Baseline Actual (Previous) Actual (Current) End Target Value 0.00 -- - 8.00 Date 31-Dec-2013 - - 31-Dec-2018

▲ Of which in Anosy region (Percentage, Custom Breakdown)

| | Baseline | Actual (Previous) | Actual (Current) | End Target |
|-------|-------------|-------------------|------------------|-------------|
| Value | 0.00 | | | 8.00 |
| Date | 31-Dec-2013 | | | 31-Dec-2018 |

▲ Of which in Atsimo-Andrefana region (Percentage, Custom Breakdown)

| | Baseline | Actual (Previous) | Actual (Current) | End Target |
|-------|-------------|-------------------|------------------|-------------|
| Value | 0.00 | | | 8.00 |
| Date | 31-Dec-2013 | | | 31-Dec-2018 |

▲ Of which in the Diana region (Percentage, Custom Breakdown)

| | Baseline | Actual (Previous) | Actual (Current) | End Target |
|-------|-------------|-------------------|------------------|-------------|
| Value | 0.00 | | | 8.00 |
| Date | 31-Dec-2013 | | | 31-Dec-2018 |



► Enterprises directly benefiting from the project (Number, Custom)

| | Baseline | Actual (Previous) | Actual (Current) | End Target |
|-------|-------------|-------------------|------------------|-------------|
| Value | 0.00 | | 0.00 | 60.00 |
| Date | 31-Dec-2014 | | 13-May-2016 | 31-Dec-2018 |

Annual additional sales value of firms supported by the MBIF (Amount(USD), Custom)

| | Baseline | Actual (Previous) | Actual (Current) | End Target |
|-------|-------------|-------------------|------------------|-------------|
| Value | 0.00 | | 0.00 | 150000.00 |
| Date | 31-Dec-2014 | | 13-May-2016 | 31-Dec-2018 |

▶ People provided with Business Development Services and training programs (Number, Custom)

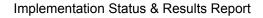
| | Baseline | Actual (Previous) | Actual (Current) | End Target |
|-------|-------------|-------------------|------------------|-------------|
| Value | 0.00 | 348.00 | 432.00 | 3000.00 |
| Date | 31-Dec-2014 | 13-Nov-2015 | 13-May-2016 | 31-Dec-2018 |

Farmers provided with improved inputs and equipment (Number, Custom)

| | Baseline | Actual (Previous) | Actual (Current) | End Target |
|-------|-------------|-------------------|------------------|-------------|
| Value | 0.00 | | 0.00 | 4000.00 |
| Date | 31-Dec-2014 | | 13-May-2016 | 31-Dec-2018 |

Overall Comments

Data on Financial Performance



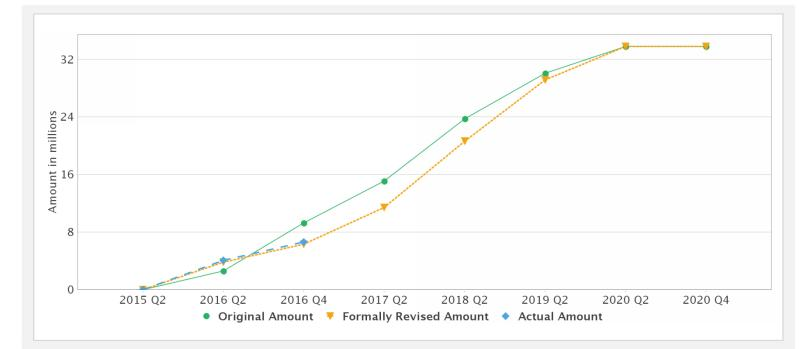


The World Bank Integrated Growth Poles and Corridor Project 2 (P113971)

Disbursements (by loan)

| Project | Loan/Credit/TF | Status | Currency | Original | Revised | Cancelled | Disbursed | Undisbursed | Disbursed |
|---------------------|----------------|-----------|--------------|----------|-----------|----------------|------------|--------------|-------------------|
| P113971 | IDA-55640 | Effective | XDR | 33.80 | 33.80 | 0.00 | 6.60 | 27.20 | 20% |
| Key Dates (by Ioan) | | | | | | | | | |
| Project | Loan/Credit/TF | Status | Approval Dat | e Signir | ng Date E | ffectiveness [| Date Orig. | Closing Date | Rev. Closing Date |
| P113971 | IDA-55640 | Effective | 18-Dec-2014 | 18-De | c-2014 0 | 9-Mar-2015 | 30-Se | p-2019 | 30-Sep-2019 |

Cumulative Disbursements



Restructuring History

There has been no restructuring to date.

Related Project(s)

There are no related projects.

