Report No: ISR3596

Last Modified Date: 23-Jun-2011

Status: ARCHIVED

Implementation Status & Results Romania

Health Sector Reform 2 Project (APL #2) (P078971)

Operation Name: Health Sector Reform 2 Project (APL #2) (P078971) Project Stage: Implementation Seq.No: 12

Country: Romania Approval FY: 2005

Product Line: IBRD/IDA Region: EUROPE AND CENTRAL ASIA Lending Instrument: Adaptable Program Loan

Implementing Agency(ies): Ministry of Health

Key Dates

Board Approval Date	16-Dec-2004	Original Closing Date	31-Dec-2009	Planned Mid Term Review Date	26-Sep-2007	Last Archived ISR Date 08-Jan-2011
Effectiveness Date	27-Jun-2005	Revised Closing Date	15-Dec-2011	Actual Mid Term Review Date	26-Sep-2007	

Project Development Objectives

Project Development Objective (from Project Appraisal Document)

The objective of the overall APL Program are as follows: (a) improve efficiency and equity in the planning and regulation of the health service delivery system; (b) reduce preventable deaths among emergency medical cases; (c) improve access and quality health care in poor and remote areas; and (d) help the Romanian health sector to better focus on priority public health problems, thereby reducing preventable illness and deaths. The specific objectives of Phase 2 are as follows: (i) Provide more accessible services, of increased quality and with improved health outcomes for those requiring maternity and newborn care and emergency medical care; and (ii) Provide support for the preparation of the primary health care strategy.

Has the Project Development Objective been changed since Board Approval of the Project?

Component(s)

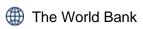
Component Name	Component Cost
MATERNITY AND NEONATAL CARE	104.87
EMERGENCY CARE SERVICES	47.23
NATIONAL HEALTH ACCOUNTS AND PLANNING	0.52
PROJECT MANAGEMENT	3.85
PRIMARY HEALTH CARE	

Overall Ratings

	Previous Rating	Current Rating
Progress towards achievement of PDO	Satisfactory	Satisfactory
Overall Implementation Progress (IP)	Satisfactory	Satisfactory
Overall Risk Rating		

Implementation Status Overview

Results

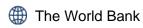


Many of the activities initially envisaged under the project have already been completed, including: (i) technical assistance to support Maternity/Neonatal services (referral system. quality assurance and medical staff training); (ii) provision of medical equipment for maternities and emergency health services; (iii) provision of communications equipment for emergency health services: and (iv) development of National Health Accounts. However the construction works for the rehabilitation of the 22 maternities included in the project were slower than anticipated due to s;ow revision of the technical designs.

Following the February 2011 project restructuring, several activities in the area of emergency health services that were put on hold in 2010, due to the economic crisis and severe financial constraints, were reconsidered and related procurements therefore were relaunched. Also the restructuring allowed the continuation of the activities related to the rehabilitation of the influenza vaccine production facility from Cantacuzino Institute. The needed budgetary allocations have been adequately secured for 2011 to allow the completiobn of all remaining activities by project closing.

Project Development Objective Indicators Indicator Name Core Unit of Measure Baseline Current **End Target** Maternal Mortality (MM) and Rate (MMR) Value MM: 52 MM:33 20% decrease MMR: Text (NEW) MMR: 0.24/1000 MMR: 0.15/1000 0.19/1000 Date 31-Dec-2004 20-May-2011 31-Dec-2011 Comments Final data for 2010 Target exceeded Neonatal deaths and rate Text Value Deaths: 2068 Deaths: 1160 25% decrease from baseline Rate: 9.6/1000 Rate:5.5/1000 Rate: 7.2/1000 Date 31-Dec-2004 20-May-2011 31-Dec-2011 Comments Final figures for 2010 Target exceeded. Deaths: 1573 Post-neonatal deaths and rate Value Deaths: 918 25% decrease from baseline Text Rate: 7.3/1000 Rate: 4.3/1000 Rate: 5.5/1000 Date 31-Dec-2004 20-May-2011 31-Dec-2011 Comments Final figures for 2010 Target exceeded. 24-hour death rate among patients treated in Text Value 5.78% (for 6 ICUs) 6.11% (for 6 ICUs) 20% decrease 4.62% (for 6 the ER, then admitted to ICU in that hospital ICUs) (NEW) 30-Dec-2007 31-Dec-2011 Date 20-May-2011 Comments ICU equipment was received Aggregate for 2010. Sample size too small for by 6 of 63 hospitals which result to be significant report on this indicator. Others will receive a small amount in late 2010. The series only report for 6 ICUs

Intermediate Results Indicators



Indicator Name Core Unit of Measure Baseline Current **End Target** Value Level 1: 1,99/1000; Level 2: Level 1: 10% decrease 3.7 A1. Neonatal Mortality by level of MCH facilities Text Level 1: 4.1/1000 Level 2: 5.58/1000: Level 3: 7.82/1000 Level 2: 10% decrease: 7.6 (NEW) 8.4/1000 Level 3: 10.6/1000 Level 3: 5% decrease: 9.6 Date 20-May-2011 31-Dec-2011 31-Dec-2006 Comments Aggregate for 2010. A2. Maternal Mortality by level of MCH Value Level 1: 0.09/1000 Level 2: Level 1: 0.02/1000; Level 2: Level 1: 10% decrease Level Text facilities (NEW) 0.07/1000 Level 3: 0.17/1000 0.13/1000; Level 3: 0.25/1000 2: 10% decrease Level 3: 5% decrease Date 31-Dec-2006 20-May-2011 31-Dec-2010 Comments Aggregate for 2010. Text Value Level 1: 109/140 Level 2: Level 1: 10% improvement A3. Patient satisfaction with maternity/neonatal NA 110/140 Level 3: 109/140 Level 2: 10% improvement services Level 3: 5% improvement Date 31-Dec-2008 20-May-2011 31-Dec-2009 Comments Survey completed and index Survey not yet conducted. computed B1. Response times fpr emergency services Text Value Urban: R&Y -18 min 25 sec Urban: R&Y - 15 min 25 sec: Urban: R&Y - 15 min Green -Green - 52 min 33 sec by urgency category and urban/rural areas Green - 40 min 5 sec: 8% less than baseline Rural - R&Y: 24 min 43 sec Rural: R&Y - 23 min 10 sec; (NEW) Rural: R&Y -20 min; Green - 36 min 2 sec Green: 36 min 25 sec Green: 8% less than baseline Date 31-Dec-2007 20-May-2011 20-May-2011 Comments B2. Death Rate in Emergency Departments 20% less than baseline: Text Value 0.079% 0.064% (dead patients/total alive presentations) 0.064% (NEW) 20-May-2011 31-Dec-2011 Date 31-Dec-2007 Comments Aggregate for 2010. Target met. B3. Rate of interclinical transfers of severe Text Value NA trauma patients (NEW) 31-Dec-2010 Date 31-Dec-2007 20-May-2011 Comments Not relevant at this since the According to the Amendment multi trauma sub component no 4, this indicator was was canceled. dropped. Value NA 20% less than baseline B4. Fatality rate for severe trauma cases Text (NEW) Date 30-Sep-2008 20-May-2011 31-Dec-2011

Project

Loan No.

Status



Indicator Name Core Unit of Measure Baseline Current **End Target** Comments Not relevant at this point since According to the According to the Amendment no 4, this the multi trauma sub indicator was dropped. component was canceled. Value 0.04 B5. Fatality rate for patients treated in small Text 0.045% 5% less than baseline ERs (NEW) Date 31-Dec-2008 20-May-2011 31-Dec-2011 Comments Aggregate for 2010. Revised target at restructuring. B6. Fatality rate after 24 hours from admission Value 2.42% 3.27% 5% less than baseline Text of patients treated in hospital ICUs (NEW) Date 31-Dec-2008 31-Dec-2011 01-Nov-2011 Comments 63 hospitals are reporting on Aggregate for 2010. Only Revised target at this. The equipment was reported for the 6 ICU which restructuring. received by 6 of them (only) in received equipment 2007. Others will receive a small amount of equipment in 2010. NO C1, Development of a primary health care Text Value No The strategy approved by the rural strategy (NEW) Government Date 31-Dec-2005 31-May-2011 31-Dec-2011 Comments Bids for TA under evaluation. D!. (Health Accounts) Appropriate regulations Value No Nο 3 of the 3 approved Text issued with respect to three main areas:(i) 31-Dec-2010 Date 31-Dec-2005 20-May-2011 internationally comparable Romanian matrixes: (ii) institutional responsibilities: and (iii) Comments Consultants report completed timeframe for D3. Average lag time implementing project Text Value NA Lag less that 3 months activities beyong critical dates agreed in the Date 31-Dec-2005 31-May-2011 31-Dec-2011 MTR (NEW) Comments Target met D4. Timely submission of project progress Value On time On time (twice a year) Text reports Date 31-Dec-2005 31-May-2011 31-Dec-2011 Comments Data on Financial Performance (as of 29-Mar-2011) Financial Agreement(s) Key Dates

Approval Date

Signing Date

Effectiveness Date

Closing Date

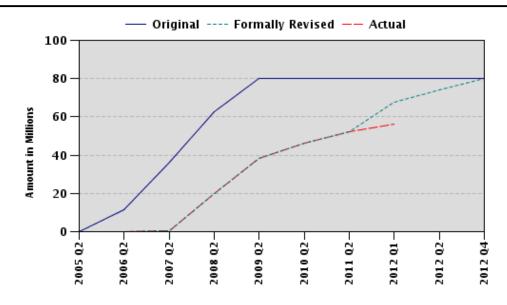


ProjectLoan No.StatusApproval DateSigning DateEffectiveness DateClosing DateP078971IBRD-47600Effective16-Dec-200428-Jan-200527-Jun-200515-Dec-2011

Disbursements (in Millions)

Project	Loan No.	Status	Currency	Original	Revised	Cancelled	Disbursed	Undisbursed	% Disbursed
P078971	IBRD-47600	Effective	USD	80.00	80.00	0.00	56.33	35.79	70.00

Disbursement Graph



Key Decisions Regarding Implementation

N/A

Restructuring History

Board Approved on 26-Nov-2008, CD Approved on 10-Nov-2009, Level two Approved on 17-Dec-2010, Level two Approved on 16-Feb-2011

Related Projects

There are no related projects.