

Public Disclosure Authorized

Second Municipal Services Improvement Project (P154464)

EUROPE AND CENTRAL ASIA | Macedonia, former Yugoslav Republic of | Social, Urban, Rural and Resilience Global Practice Global Practice | IBRD/IDA | Investment Project Financing | FY 2016 | Seq No: 1 | ARCHIVED on 25-Mar-2016 | ISR23048 |

Implementing Agencies: Project Management Unit

Key Dates

Key Project Dates

Bank Approval Date:11-Jan-2016 Planned Mid Term Review Date:30-Nov-2018 Original Closing Date:31-Mar-2021 Effectiveness Date:--Actual Mid-Term Review Date:--Revised Closing Date:**31-Mar-2021**

Project Development Objectives

Project Development Objective (from Project Appraisal Document) The Project Development Objective of MSIP2 Project (PDO) is to improve transparency, financial sustainability and inclusive delivery of targeted municipal services in the participating municipalities.

Has the Project Development Objective been changed since Board Approval of the Project Objective? No

Components

Name Municipal Investments Sub-Ioans:(Cost \$20.76 M) Poverty/Social Inclusion Investment Grants:(Cost \$5.53 M) Project Management, Monitoring and Evaluation, and Capacity Building:(Cost \$1.68 M)

Overall Ratings

Name	Previous Rating	Current Rating
Progress towards achievement of PDO		Satisfactory
Overall Implementation Progress (IP)		 Satisfactory
Overall Risk Rating		Moderate



The World Bank Second Municipal Services Improvement Project (P154464)

Implementation Status and Key Decisions

The loan for the Second Municipal Services Improvement Project (MSIP2) in the amount of US\$28 million was approved by the Board on January 11, 2016, and the loan agreement was signed on January 14, 2016. The project aims to improve transparency, financial sustainability, and inclusive delivery of municipal services across the country.

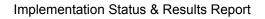
MSIP2 will provide sub-loans to municipalities for infrastructure investments such as water supply, sewerage, solid waste management, local roads, energy efficiency improvements to municipal buildings, and other high priority municipal infrastructure investments with clear impact on welfare of citizens and efficiency of services. The project will also introduce a grant component to enhance service delivery and infrastructure for poorer and marginalized communities within municipalities throughout FYR Macedonia.

In view of the electoral cycle in FYR Macedonia, the MSIP2 project will become effective and disbursements will begin only after upcoming parliamentary elections are completed.

Risks

Systematic Operations Risk-rating Tool

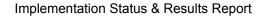
Risk Category	Rating at Approval	Previous Rating	Current Rating
Political and Governance	Moderate		Moderate
Macroeconomic	Moderate		 Moderate
Sector Strategies and Policies	Low		Low
Technical Design of Project or Program	Low		Low
Institutional Capacity for Implementation and Sustainability	Moderate		Moderate
Fiduciary	Moderate		Moderate
Environment and Social	Low		Low
Stakeholders	Low		Low
Other			





The World Bank Second Municipal Services Improvement Project (P154464)

erall	• Me	oderate	- •	Moderate
sults				
oject Developmei	nt Objective Indicators			
Direct project bene	ficiaries (Number, Core)			
	Baseline	Actual (Previous)	Actual (Current)	End Target
Value	0.00		0.00	100000.00
Date	31-Dec-2015		21-Mar-2016	31-Mar-2021
Female beneficiari	es (Percentage, Core Supplement)			
	Baseline	Actual (Previous)	Actual (Current)	End Target
Value	0.00		0.00	50.00
	alized people with marginalized me			
ther ways vulnerab	le population that benefits from the Baseline	Actual (Previous)	Actual (Current)	End Target
			Actual (Current)	End Target 10.00
Value Number of particip	Baseline 0.00 ating municipalities (i.e. the municip rmation on their official websites or	Actual (Previous)	0.00 an agreements) that regum)	10.00
Value Number of particip	Baseline 0.00 ating municipalities (i.e. the municip	Actual (Previous) 	0.00 an agreements) that regu	10.00





► Percentage of completed subprojects that generated improved financial performance, including through increased revenue earnings or cost savings (Percentage, Custom)

	Baseline	Actual (Previous)	Actual (Current)	End Target
Value	0.00		0.00	90.00
Date	31-Dec-2015		21-Mar-2016	31-Mar-2021

▶ Number of the completed sub-projects that focus on social inclusion (Number, Custom)

	Baseline	Actual (Previous)	Actual (Current)	End Target
Value	0.00		0.00	17.00
Date	31-Dec-2015		21-Mar-2016	31-Mar-2021

Overall Comments

Since it is the first ISR, all actual values are same as the baseline.

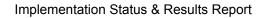
Intermediate Results Indicators

► Number of sub-loans signed (Number, Custom)

	Baseline	Actual (Previous)	Actual (Current)	End Target
Value	0.00		0.00	20.00
Date	31-Dec-2015		21-Mar-2016	31-Mar-2021

Number poverty/social inclusion investment grants signed (Number, Custom)

	Baseline	Actual (Previous)	Actual (Current)	End Target
Value	0.00		0.00	17.00
Date	31-Dec-2015		21-Mar-2016	31-Mar-2021





▶ Number of sub-projects, financed by sub-loans or grants, successfully completed (Number, Custom)

	Baseline	Actual (Previous)	Actual (Current)	End Target
Value	0.00		0.00	37.00
Date	31-Dec-2015		21-Mar-2016	31-Mar-2021

▶ Number of jobs generated, measured as the number of employees of contractors and engineering companies that perform works under the sub-projects (Number, Custom)

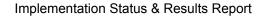
	Baseline	Actual (Previous)	Actual (Current)	End Target
Value	0.00		0.00	1500.00
Date	31-Dec-2015		21-Mar-2016	31-Mar-2021

▶ Number of visits to websites that publish sub-project progress information (Number, Custom)

	Baseline	Actual (Previous)	Actual (Current)	End Target
Value	0.00		0.00	500000.00
Date	31-Dec-2015		21-Mar-2016	31-Mar-2021

▶ Number of participants in consultation activities during sub-projects preparation (Number, Custom)

	Baseline	Actual (Previous)	Actual (Current)	End Target
Value	0.00		0.00	400.00
Date	31-Dec-2015		21-Mar-2016	31-Mar-2021





▲ Number of participants in consultation activities during sub-projects preparation - female	Number, Custom Breakdown)

	Baseline	Actual (Previous)	Actual (Current)	End Target
Value	0.00		0.00	120.00
Date	31-Dec-2015		21-Mar-2016	31-Mar-2021

▶ Piped household water connections that are benefiting from rehabilitation works undertaken by the project (Number, Core)

	Baseline	Actual (Previous)	Actual (Current)	End Target
Value	0.00		0.00	600.00
Date	31-Dec-2015		21-Mar-2016	31-Mar-2021

► Roads rehabilitated, Rural (Kilometers, Core)

	Baseline	Actual (Previous)	Actual (Current)	End Target
Value	0.00		0.00	30.00
Date	31-Dec-2015		21-Mar-2016	31-Mar-2021

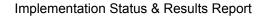
▶ Roads rehabilitated, Non-rural (Kilometers, Core)

	Baseline	Actual (Previous)	Actual (Current)	End Target
Value	0.00		0.00	20.00
Date	31-Dec-2015		21-Mar-2016	31-Mar-2021

Overall Comments

Since it is the first ISR, all actual (current) values of the intermediate indicators are same as baseline.

Data on Financial Performance

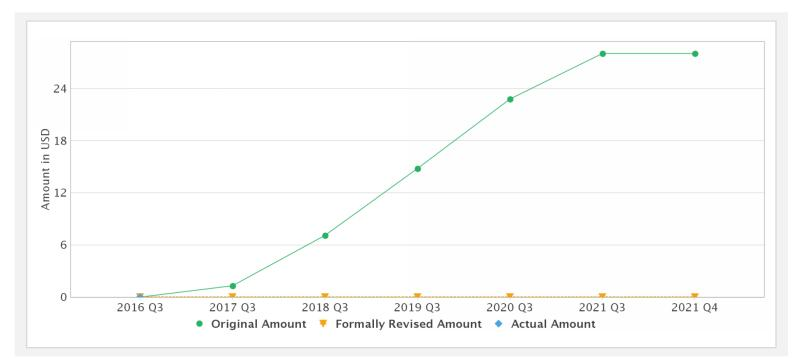




Disbursements (by loan)

Project	Loan/Credit/TF	Status	Currency	Original	Revised	Cancelled	Disbursed	Undisbursed	Disbursed
P154464	IBRD-85610	Not Effective	USD	28.04	28.04	0.00	0.00	28.04	0%
Key Dates (by loan)									
Project	Loan/Credit/TF	Status	Approval Date	e Signir	ng Date	Effectiveness [Date Orig.	Closing Date	Rev. Closing Date
P154464	IBRD-85610	Not Effective	11-Jan-2016	14-Ja	n-2016		31-Ma	r-2021	31-Mar-2021

Cumulative Disbursements



Restructuring History

There has been no restructuring to date.

Related Project(s)



There are no related projects.