Implementation Status & Results Vietnam School Education Quality Assurance (P09174

School Education Quality Assurance (P091747)

Operation Name: School	ool Education Qua) Proje	ect Stage: Implemer	ntation	Seq.No: 7	Status: ARCHIVED	Archive Da	e: 10-Oct-201	
		ım		Approval FY:	2009				
Product Line: IBRD/IDA Region: EAST ASIA AND F			ASIA AND PACIFIC		Lending Instru	ment: Specific	c Investment Loan		
Implementing Agency(i	ies):								
Key Dates									
Board Approval Date	23-Jun-2009	Original Closing Date	31-Dec-2015	Planned Mid Term	Review Date	22-Apr-201	3 Last Archiv	ed ISR Date	28-Jan-2013
Effectiveness Date	10-Feb-2010	Revised Closing Date	31-Dec-2015	Actual Mid Term R	Review Date	22-Apr-201	3		

Project Development Objectives

Project Development Objective (from Project Appraisal Document)

The School Education Quality Assurance Program (SEQAP) aims to improve learning outcomes and education completion for primary education students, particularly disadvantaged primary education students, through supporting the Government's full-day schooling (FDS) reform program.

Has the Project Development Objective been changed since Board Approval of the Project?

○ Yes ● No

Component(s)

Component Name	Component Cost
PolicyFramework for FDS	3.90
Human Resources for FDS	31.30
School Facilities for FDS	84.00
Program Management	7.80

Overall Ratings

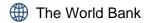
	Previous Rating	Current Rating
Progress towards achievement of PDO	Moderately Satisfactory	Moderately Satisfactory
Overall Implementation Progress (IP)	Moderately Satisfactory	Moderately Satisfactory
Overall Risk Rating	Substantial	Substantial

Implementation Status Overview

A Mid-term Review for SEQAP was completed in April 2013. The review focused on three key areas on which MOET has agreed to focus in the last 3 years of implementation: (1) refining its Roadmap for rolling out Full-Day Schooling (FDS) across Vietnam from 2015 through 2020 (following completion of SEQAP in 2015), (2) improving the quality of its inservice teacher and school manager programs, and (3) improving its underlying monitoring and evaluation capacity so as to be able to document progress of the FDS roll out. The process for restructuring project financing following 4 years of implementation was also initiated at the MTR. This process will result in an amendment to the IDA financing agreement

Public Disclosure Authorized

Public Disclosure Copy



by the end of 2013.

Public Disclosure Copy

Physical implementation of the program continues to accelerate. To date, 7 out of 36 provinces have completed construction works for the program, 22 provinces are expected to complete construction activities by the end of 2013 and all originally programmed civil works are expected to be completed prior to end 2014. SEQAP will achieve its revised physical target of completing 1,875 classrooms, 1218 toilet facilities, and 193 multi-purpose rooms within its \$47 million civil works budget. Provision of on-budget teacher and school manager training and grants to schools have been provided to all 279 SEQAP districts and 1,629 schools, most of which contain multiple satellite sites. SEQAP schools contain about 508,000 students, of which about 224,000 or ethnic minorities. Under the school grants, school lunches which facilitate FDS have been organized at 2,775 school sites and covered disadvantaged 161,277 students.

In the final 2 plus years of the program (closing is December 31, 2015), MOET has agreed to focus on (1) learning lessons from implementation and analysis to be reflected in its FDS Roadmap, (2) improving and monitoring the quality of its in-service professional development programs, (3) targeting its school grant funding and remaining civil works funding on disadvantaged areas, in particular satellite sites, (4) completing physical implementation on time, and (5) documenting FDS roll out progress and lessons learned through its monitoring and evaluation work. The program results matrix was revised accordingly at the mid-term review.

Locations

Country	First Administrative Division	Location	Planned	Actual
Vietnam	Tinh Nghe An	Tinh Nghe An		
Vietnam	Tinh Ninh Thuan	Tinh Ninh Thuan		
Vietnam	Tinh Soc Trang	Tinh Soc Trang		
Vietnam	Tinh Tra Vinh	Tinh Tra Vinh		
Vietnam	Tinh Tuyen Quang	Tinh Tuyen Quang		
Vietnam	Tinh Vinh Long	Tinh Vinh Long		
Vietnam	Tinh Yen Bai	Tinh Yen Bai		
Vietnam	Tinh Lao Cai	Tinh Lao Cai		
Vietnam	Tinh Kon Tum	Tinh Kon Tum		
Vietnam	Tinh Thanh Hoa	Tinh Thanh Hoa		
Vietnam	Tinh Son La	Tinh Son La		
Vietnam	Tinh Quang Tri	Tinh Quang Tri		
Vietnam	Tinh Quang Ngai	Tinh Quang Ngai		
Vietnam	Tinh Hoa Binh	Tinh Hoa Binh		
Vietnam	Tinh Long An	Tinh Long An		
Vietnam	Tinh Lang Son	Tinh Lang Son		

Copy
Disclosure
Public

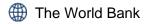
Country	First Administrative Division	Location	Planned	Actual
Vietnam	Tinh Lam Dong	Tinh Lam Dong		
Vietnam	Tinh Lai Chau	Tinh Lai Chau		
Vietnam	Tinh Kien Giang	Tinh Kien Giang		
Vietnam	Tinh Ha Giang	Tinh Ha Giang		
Vietnam	Tinh Gia Lai	Tinh Gia Lai		
Vietnam	Tinh Binh Thuan	Tinh Binh Thuan		
Vietnam	Tinh Dong Thap	Tinh Dong Thap		
Vietnam	Tinh Dac Lak	Tinh Dac Lak		
Vietnam	Tinh Cao Bang	Tinh Cao Bang		
Vietnam	Tinh Ben Tre	Tinh Ben Tre		
Vietnam	Tinh An Giang	Tinh An Giang		
Vietnam	Dak Nong	Dak Nong		
Vietnam	Huyen Dien Bien	Huyen Dien Bien		
Vietnam	Tinh Binh Phuoc	Tinh Binh Phuoc		
Vietnam	Tinh Quang Nam	Tinh Quang Nam		
Vietnam	Tinh Bac Kan	Tinh Bac Kan		
Vietnam	Tinh Bac Lieu	Tinh Bac Lieu		
Vietnam	Tinh Ca Mau	Tinh Ca Mau		
Vietnam	Hau Giang	Hau Giang		

Results

Project Development Objective Indicators

Indicator Name	Core	Unit of Measure		Baseline	Current	End Target
Grade 5 students with excellent grade in		Percentage	Value	30.00	80.30	41.00
Vietnamese (national)			Date	30-Jun-2008	27-Sep-2013	31-Dec-2015
			Comments	national baseline Indicator transferred fro DFA to EQMS.		target only to be identified for SEQAP provinces
Grade 5 students with excellent grade in		Percentage	Value	22.00	77.50	32.00
/ietnamese (SEQAP provinces)			Date	30-Jun-2008	27-Sep-2013	31-Dec-2015
			Comments		Indicator transferred from DFA to EQMS.	
Students completing primary education		Percentage	Value	95.00	97.00	
(national)			Date	30-Jun-2008	27-Sep-2013	31-Dec-2015
			Comments	Baseline slightly revised (from 97&) based on revised data	This indicator will be modified to show status in SEQAP schools only	target to be defined only for SEQAP provinces
Students completing primary education		Percentage	Value	93.00	96.20	98.00
(SEQAP provinces)			Date	31-Dec-2008	30-Sep-2012	31-Dec-2015
			Comments	Baseline slightly revised (from 95%) based on revised data	Source: 2011 DFA	
Sudents receiving at least 30 periods per week		Percentage	Value	59.50	65.90	
(national)			Date	30-Jun-2008	27-Sep-2013	31-Dec-2015
			Comments	Baseline slightly revised (from 56%) based on revised data	SourcesEQMS	target to be defined only for SEQAP provinces
Students receiveing at least 30 teaching		Percentage	Value	38.50	65.60	57.00
periods per week (SEQAP provinces)			Date	30-Jun-2008	27-Sep-2013	31-Dec-2015
			Comments	Baseline slightly revised (from 42%) based on revised data	Source: EQMS	
Early Grade Reading Assessment Survey		Yes/No	Value	Yes	Yes	
			Date	27-Sep-2013	27-Sep-2013	
			Comments	Early Grade Reading Assessment Pilot survey completed in May and report completed in September 2013.		Early Grade Reading Assessment to be replicated at least once by May 2015 and report produced by October 2015.

Intermediate Results Indicators



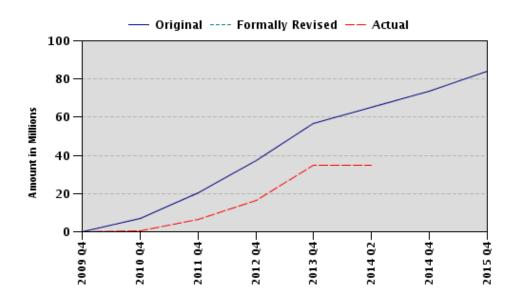
Core	Unit of Measure		Baseline	Current	End Target
X	Number	Value	0.00	1482.00	2800.00
		Date	28-Feb-2010	27-Sep-2013	31-Dec-2015
		Comments		primary classrooms built or under completion; end project target has been reduced to 2,358	primary classrooms built
	Percentage	Value			90.00
		Date	27-Sep-2013	27-Sep-2013	25-Dec-2015
		Comments	To be completed	To be completed	
		Number Percentage	Number Value Date Comments Percentage Value Date	Number Value 0.00 Date 28-Feb-2010 Comments Comments Percentage Value Date 27-Sep-2013	Number Value 0.00 1482.00 Date 28-Feb-2010 27-Sep-2013 Comments Comments primary classrooms built or under completion; end project target has been reduced to 2,358 Percentage Value Date 27-Sep-2013 Date 28-Feb-2010 27-Sep-2013

Data on Financial Performance (as of 26-Jun-2013)

Financial Agreement(s) Key Dates

Project	Ln/Cr/Tf	Status	Approval Date	\$	Signing Date		Ef	fectiveness Date	Origina	l Closing	g Date Revised	Closing Date
P091747	IDA-46080	Effective	23-Jun-2009	23-Jun-2009		21-Aug-2009 10)-Feb-2010	31-Dec-2015		31-Dec-2015	
Disbursement	s (in Millions)											
Project	Ln/Cr/Tf	Status	Currency	Original		Revised		Cancelled	Disbursed		Undisbursed	% Disbursed
P091747	IDA-46080	Effective	XDR		85.40		85.40	0.00)	34.60	50.80	41.00

Disbursement Graph



Key Decisions Regarding Implementation

The following decisions were made at mid-term and at the subsequent joint review mission:

- MOET has agreed to request an official amendment of the IDA financing agreement based on agreements at the MTR.

-Additional funding to be allocated to school grants for lunches and language teaching assistants will be targeted on those provinces and schools where lunches are not covered at 100% and ethnic minorities students are concentrated.

- A new results matrix with fewer and some new indicators (for teacher training and early grade reading assessment) will be used to monitor progress going forward.

- The WB would consider a proposal to allocate unallocated funding to additional civil works in 2014-2015 providing this funding can be shown to be targeted on satellite sites in needy schools.

-MOET and the WB will work together to focus the grade 5 assessment on selected provinces in 2014, and replicate the Early Grade Reading Assessment initiative in 2014 and 2015.

- The FDS Roadmap will be the basis of discussions at future joint review mission.

Restructuring History

There has been no restructuring to date.

Related Projects

There are no related projects.