Report No: ISR5928

Implementation Status & Results Colombia

Colombian National Protected Areas Conservation Trust Fund (P091932)

Operation Name: Colombian National Protection Fund (P091932)	ted Areas Conservation Trust	Project Stage:	Implementation	Seq.No: 12	Status: ARCHIVED	Archive Date:	11-Aug-2011
	Country: Colombia		Approval F	Y: 2006			
Product Line: Global Environment Project	Region: LATIN AMERICA A	ND CARIBBEAN	Lending In	strument: Specifi	c Investment Loan		
Implementing Agency(ies): Fundacion Fondo de	BAP						

Key Dates

Board Approval Date	20 Mar 2006	Original Closing Date 18-Oct-2011	Planned Mid Term Review Date	Last Archived ISR Date 11-Aug-2011
Board Approval Date	29-IVIAI-2000	Original Closing Date 16-Oct-2011	Flatilled Mid Tellii Keview Date	Last Alchived 1517 Date 11-Aug-2011
Effectiveness Date	15-Jun-2006	Revised Closing Date 18-Apr-2012	Actual Mid Term Review Date	

Global Environmental Objectives

Global Environmental Objective (from Project Appraisal Document)

The arrest and reverse trends in biodiversity loss in Colombia's globally important ecosystems by strengthening the National Biodiversity and Protected Areas Trust Fund (FUNBAP), whose mission is to support the consolidation of the National Protected Areas System.

Has the Project Development Objective been changed since Board Approval of the Project?

Component(s)

Component Name	Component Cost
Capitalization of Endowment and Consolidation of FUNBAP	15.90
Conservation Mosaics Program	23.60
Project Management and Institutional Coordination	2.90

Overall Ratings

	Previous Rating	Current Rating
Progress towards achievement of GEO	Satisfactory	Satisfactory
Overall Implementation Progress (IP)	Satisfactory	Moderately Satisfactory
Overall Risk Rating	Low	

Implementation Status Overview

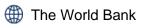
Disbursements are at about 91% of the grant. The endowment fund has been capitalized in the amount of US\$ 15.1M. Project implementation is broadly satisfactory. Conservation mosaics (comprised of a National Park and the core are (and a buffer zone) are implementing management conservation strategies around the Parks with the support of the local communities organized in local working groups. Project implementation has supported biodiversity and water conservation through land use management changes, the establishment



of biodiversity corridors and water supply distribution schemes in the buffer zones. Land use management schemes include the creation of Private Natural Reserves within farms located in the surrounding territories of the National Park and this has been done voluntarily. This aspect of the Project is exceptional.

Locations

Country	First Administrative Division	Location	Planned	Actual
Colombia	Not Entered	Cordillera de Yariguies		
Colombia	Not Entered	Departamento del Vichada		
Colombia	Not Entered	Parque Tayrona		
Colombia	Not Entered	Paramo de Sumapaz		
Colombia	Not Entered	Departamento de Santander		
Colombia	Not Entered	Isla Sanquianga		
Colombia	Not Entered	Islas del Rosario		
Colombia	Not Entered	Cordillera de Quinchas		
Colombia	Not Entered	Puerto Utria		
Colombia	Not Entered	Isla de Providencia		
Colombia	Not Entered	Sierra Nevada de Santa Marta		
Colombia	Not Entered	Departamento del Magdalena		
Colombia	Not Entered	Departamento de La Guajira		
Colombia	Not Entered	Departamento del Guainia		
Colombia	Not Entered	Cienaga Grande de Santa Marta		
Colombia	Not Entered	Volcan Galeras		
Colombia	Not Entered	Galeras		
Colombia	Not Entered	Departamento del Cesar		
Colombia	Not Entered	Farallones		
Colombia	Not Entered	Parque Nacional Natural Las Orquidea	s	
Colombia	Not Entered	Isla Cahuinari		
Colombia	Not Entered	Parque Nacional Tinigua		
Colombia	Not Entered	Parque Nacional Natural El Tuparro		



Results **Global Environmental Objective Indicators** Indicator Name Core Unit of Measure Baseline Current **End Target** Value Target achieved 90% 90% of baseline natural vegetation coverage in Text NA each of the project's core conservation areas Date 29-May-2006 31-Jan-2012 07-Jul-2011 under management by project end Comments This indicator was adjusted during the 03/19/2010 mission to better reflect project outcome (arrest and reverse trends of biodiversity loss in Colombia's globally important biodiversity). At the end of the project satellite images will be taken to evaluate natural vegetation coverage. Value 100% Improve ecological connectivity in at least 3 Text NA Target achieved delimited conservation mosaics Date 29-May-2006 31-Jan-2012 07-Jul-2011 Comments 3 conservation mosaics (Consaca-Yacanquer; the Peak and Encarnation) are implementing activities that promote ecological connectivity of Andean and High Andean Forests through hydrological management of 6 watersheds (59,9 ha), landscape management toolsand sust. production practices in 53 farms (114 ha) Conservation mosaic work plans arising as a Text Value 0% 100% Target acheived result of an integrated planning process linking Date 29-May-2006 31-Jan-2012 18-Apr-2011 national park objectives and surrounding Comments Work plans formed as a result landscapes development plans in project areas of an integrated planning by PY5. process linking national park objectives and surrounding territories development plans, carried out by local working groups, who participate in sub-project execution.

The World Bank

Report No: ISR5928

	٦	٠	5
	*	2	1
	C		1
	•		1
	C		Ī
	ď	٦	ī
•	-	-	•
	C		
	:	۰	•
	2	1	
	5		
	C	,	r,
	i	'n	ė
	ľ		
-	-	-	
	C		ľ
		ì	
	C	J	r
	:	_	
	r	•	٠
E			
-	7	7	
	i		
	١		
:	•		
-	7	5	
_	S		
-	-	=	
		_	
	÷		

byPY3.

At least 2 million hectares of core conservation		Text	Value	0%	Targt achieved	100%
areas (national parks, NPs) and 20% of the			Date	29-May-2006	31-Jan-2012	18-Apr-2011
surrounding territories within the respective conservation mosaics under improved management systems by PY5.			Comments		2.2M ha of core conservation areas (9 NP's) with management plans under implementation and 1.4M ha (57% of the surrounding territories) with sustainable natural resource practices in place.	
UNBAP operational with at least US\$ 15		Text	Value	0.0	15.1	15 million
nillion in endowment by PY5.			Date	29-May-2006	31-Jan-2012	18-Apr-2011
			Comments		The endowment fund has been capitalized and has US \$15.1M of which US\$6.4M was from the GEF and \$6.4M certified by TFCA'sTrust Fundmanager as counterpart, together with revenues earned and capitalized since 2007. The issue though is one of obtaining counterpart funding for the undisbursed component. This is under discussion with GEF focal point.	
ntermediate Results Indicators						
ndicator Name	Core	Unit of Measure		Baseline	Current	End Target
Project results and lessons learned disseminated to 4 national parks and buffer cone communities in rural landscapes.		Text	Value	0	Target achieved	Project results and lessons learned disseminated to 4 national parks and buffer zone communities in rural landscapes
			Date	29-May-2006	31-Jan-2012	29-Jul-2011
			Comments			
Project monitoring program under satisfactory		Text	Value	0%	Target achieved	100%
mplementation and generating quality			Date	29-May-2006	31-Jan-2012	29-Apr-2011
nformation to aid decision-making processes			Comments			

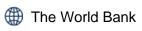
At least 30% of baseline families adopting	Text	Value	364 baseline families	Target achieved	30%
sustainable production and improved management systems, still maintaining them by		Date	28-Aug-2009	31-Jan-2012	29-Jul-2011
PY5.		Comments	There are 364 baseline families (278 families within NP's and 86 families in surrounding territories) adopting sustainable production systems	382 families (have adopted and maintained sustainable production. systems, which indicates that all the initial families are maintaining the changes, and that new families are adopting sustainable production practices	
At least 9 agreements signed with stakeholders	Text	Value	0	Target achieved	9
and implemented through conservation and/or		Date	29-May-2006	31-Jan-2012	29-Jun-2011
sustainable use practices by PY5.		Comments		The number of agreements reached surpasses the target of 9 agreements in the indicator. During the mission on 01/10/11 project participants suggested that this high number reflects the success of the participatory approach of the project and high community demand	
At least 3 conservation mosaics adopting land	Text	Value	0	Target achieved	3
use changes as part of conservation mosaics management strategies by PY5		Date	29-May-2006	31-Jan-2012	29-Jul-2011
management strategies by F 13		Comments		191 local families have agreed to adopt land use changes following conservation mosaics management strategies (sustainable production practices and restoration measures)	
At least 7 core areas of conservation mosaics with key management issues addressed by effective conservation practices, with improved scoresof effectiveness indicators for at least 4 NPs	Text	Value	0	Target achieved	7 core areas (national parks) of conservation mosaics with key management issues addressed by effective conservation practices, with improved scores of effective ness indicators for at least 4 NPs

P091932

Disbursements (in Millions)

TF-94084

Closed



Date 29-May-2006 31-Jan-2012 18-Apr-2011 Comments Three conservation mosaics recurrent costs Text Value 0 Target achieved 3 financed by the endowment to perpetuity by Date 29-May-2006 31-Jan-2012 18-Apr-2011 project-end. Comments Next steps: Conservation mosaics selection process with investment guidelines and costs proposal is still under process anD will be ready in the following months. FUNBAP endowment achieving goals on Text Value Endowment achieving goals Target achieved investment returns (at least a 1 percentage on investment returns (at point spread above the Fed Funds Rate) and least 1 percentage spread with operating (non-program) costs at 20% of above the Fed Funds Rate) total revenues by PY5 and with oper ating(nonprogram) costs at 20% of total revenues 31-Jan-2012 18-Apr-2011 Date Comments This indicator was merged with original intermediate indicator No. 5 in the previous ISR Comprehensive sustainable financing strategy Value Target achieved 100% Text and action plan designed and under Date 31-Jan-2012 implementation, incorporating diverse financial Comments mechanisms, by PY3. FUNBAP decision-making structures (Board, Text Value 0% Target achieved 100% management and administrative team) Date 29-May-2006 31-Jan-2012 18-Apr-2011 implemented and operational. Comments Institutional organizational and operative structure fully implemented Data on Financial Performance (as of 12-Jan-2012) Financial Agreement(s) Key Dates Status Project Loan No. Approval Date Signing Date Effectiveness Date Closing Date P091932 TF-56351 Effective 15-Jun-2006 15-Jun-2006 15-Jun-2006 18-Apr-2012

17-Apr-2009

17-Apr-2009

17-Apr-2009

Pa	ae	6	of	7

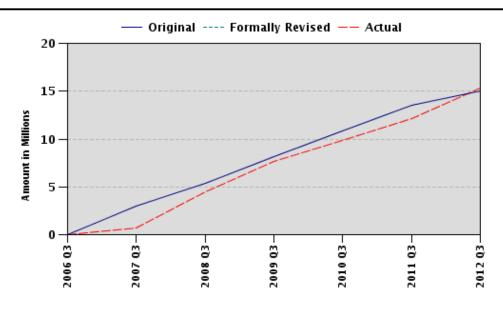
15-May-2011

Report No: ISR5928



Project	Loan No.	Status	Currency	Original	Revised	Cancelled	Disbursed	Undisbursed	% Disbursed
P091932	TF-56351	Effective	USD	15.00	15.00	0.00	13.73	1.27	92.00
P091932	TF-94084	Closed	USD	6.42	1.55	4.88	1.55	0.00	100.00

Disbursement Graph



Key Decisions Regarding Implementation

No issues regarding disclosure.

Restructuring History

Level two Approved on 08-Sep-2011

Related Projects

P112106-Additional Financing for the National Protected Areas Project

Report No: ISR5928