



Kenya Youth Employment and Opportunities (P151831)

AFRICA | Kenya | Social Protection & Labor Global Practice | IBRD/IDA | Investment Project Financing | FY 2016 | Seq No: 1 | ARCHIVED on 16-Sep-2016 | ISR25003 |

Implementing Agencies: Ministry of Public Service, Youth and Gender Affairs

Key Dates

Key Project Dates

Bank Approval Date:20-May-2016 Planned Mid Term Review Date:31-Oct-2018 Original Closing Date:31-Dec-2021 Effectiveness Date:--Actual Mid-Term Review Date:--Revised Closing Date:**31-Dec-2021**

Project Development Objectives

Project Development Objective (from Project Appraisal Document) The proposed Project Development Objective (PDO) is to increase employment and earnings opportunities for targeted youths.

Has the Project Development Objective been changed since Board Approval of the Project Objective? No

Components

Name
Improving youth employability:(Cost \$75.00 M)
Support for job creation:(Cost \$41.50 M)
Improving labor market information:(Cost \$13.50 M)
Strengthening youth policy development and project management:(Cost \$20.00 M)

Overall Ratings

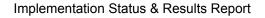
Name	Previous Rating	Current Rating
Progress towards achievement of PDO		Satisfactory
Overall Implementation Progress (IP)		Satisfactory
Overall Risk Rating		Substantial

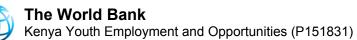


Implementation Status and Key Decisions

This project was approved by the board on May 20th and signed by the Minister of Finance on July 4th. **2016.** The Government has made progress towards achieving the two conditions of effectiveness, namely: (i) to establish a project Coordination Unit in the Ministry of Public Service, Youth and Gender Affairs and; (ii) to execute a Subsidiary Agreement with the National Industrial Training Authority NITA and the Micros Small Enterprise Authority.

The four agencies involved in implementation (Ministry of Youth and Gender Affairs MPYG, Ministry of Labor and Social Protection and East Africa Affairs MLSPEA, NITA and MSEA) are making efforts to accelerate implementation and disbursements and find ways for all four project components to get off to a strong start.





Risks

Systematic Operations Risk-rating Tool

Risk Category	Rating at Approval	Previous Rating	Current Rating
Political and Governance	Substantial		Substantial
Macroeconomic	Moderate		Moderate
Sector Strategies and Policies	Low		Low
Technical Design of Project or Program	 Substantial 		 Substantial
Institutional Capacity for Implementation and Sustainability	High		High
Fiduciary	High		High
Environment and Social	Low		Low
Stakeholders	Moderate		Moderate
Other			
Overall	 Substantial 		 Substantial

Results

Project Development Objective Indicators

► Direct project beneficiaries (Number, Core)						
	Baseline	Actual (Previous)	Actual (Current)	End Target		
Value	0.00		0.00	280500.00		
Date	29-Apr-2016		26-Aug-2016	31-Dec-2021		

▲ Female beneficiaries (Perc	entage, Core Supplement)			
	Baseline	Actual (Previous)	Actual (Current)	End Target
Value	0.00		0.00	50.00



► Percentage of youth receiving training and an internship who find a job or are self-employed after at least six months (Percentage, Custom)					
	Baseline	Actual (Previous)	Actual (Current)	End Target	
Value	55.00		0.00	70.00	
Date	29-Apr-2016		26-Aug-2016	31-Dec-2021	

► Number of youth employed, including self-employed, at least 6 months after receiving a startup grant and/or BDS (Number, Custom)

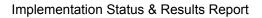
	Baseline	Actual (Previous)	Actual (Current)	End Target
Value	0.00		0.00	27200.00
Date	29-Apr-2016		26-Aug-2016	31-Dec-2021

► Percentage increase in average earnings among workers (self-employed or wage) at least 6 months after receiving a startup grant, BDS, or a business competition award (Percentage, Custom)						
	Baseline	Actual (Previous)	Actual (Current)	End Target		
Value	0.00		0.00	10.00		
Date	29-Apr-2016		26-Aug-2016	31-Dec-2021		

Overall Comments

Intermediate Results Indicators

Number of beneficiary youth receiving a startup grant and/or BDS (Number, Custom)					
	Baseline	Actual (Previous)	Actual (Current)	End Target	
Value	0.00		0.00	34000.00	
Date	29-Apr-2016		26-Aug-2016	31-Dec-2021	





Number of beneficiary youths	s receiving life skills, tech	nical, and entrepreneurship	training and internships	(Number, Custom)
	Baseline	Actual (Previous)	Actual (Current)	End Target
Value	0.00		0.00	70000.00
Date	29-Apr-2016		26-Aug-2016	31-Dec-2021

► Number of beneficiary youths obtaining a skill certification (Number, Custom)					
	Baseline	Actual (Previous)	Actual (Current)	End Target	
Value	0.00		0.00	35000.00	
Date	29-Apr-2016		26-Aug-2016	31-Dec-2021	

► Number of craftsmen who participate in upgrading and obtain master craftsman certification (Number, Custom)					
	Baseline	Actual (Previous)	Actual (Current)	End Target	
Value	0.00		0.00	1000.00	
Date	29-Apr-2016		26-Aug-2016	31-Dec-2021	

Number of new trade stand	ards and testing instrume	nts developed or revised for t	raditional apprenticeshi	ps (Number, Custom)
	Baseline	Actual (Previous)	Actual (Current)	End Target
Value	0.00		0.00	50.00
Date	29-Apr-2016		26-Aug-2016	31-Dec-2021

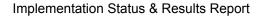


▶ Percentage of beneficiary youth satisfied with the training and internship program (Percentage, Custom)							
Baseline Actual (Previous) Actual (Current) End Ta							
Value	0.00		0.00	80.00			
Date	29-Apr-2016		26-Aug-2016	31-Dec-2021			

Number of applicants to the business competition (Number, Custom)						
	Baseline	Actual (Previous)	Actual (Current)	End Target		
Value	0.00		0.00	3000.00		
Date	29-Apr-2016		26-Aug-2016	31-Dec-2021		

 Percentage of beneficiary youth satisfied with the start-up grants and the business development services (Percentage, Custom) 						
	Baseline	Actual (Previous)	Actual (Current)	End Target		
Value	0.00		0.00	80.00		
Date	29-Apr-2016		26-Aug-2016	31-Dec-2021		

► Number of and Types	of LMIS Reports published by	the LMIS unit (Text, Custom	1)	
	Baseline	Actual (Previous)	Actual (Current)	End Target
Value	0.00		n.a	Fully functional LMIS generating and disseminating various LMI reports
Date	29-Apr-2016		26-Aug-2016	31-Dec-2021



31-Dec-2021

26-Aug-2016



Date

29-Apr-2016

► Number of visitors of the	LMIS website (Number, Cust	tom)		
	Baseline	Actual (Previous)	Actual (Current)	End Target
Value	0.00		0.00	10000.00
Date	Date 29-Apr-2016		26-Aug-2016	31-Dec-2021

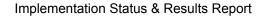
 Number of youth who part (Number, Custom) 	ticipate in the awareness s	essions on government oppor	tunities (AGPO and gov	vernment funding)
	Baseline	Actual (Previous)	Actual (Current)	End Target
Value	0.00		0.00	188500.00

► Implementation plan for new NYES submitted to the National Cabinet Office (Text, Custom)						
	Baseline	Actual (Previous)	Actual (Current)	End Target		
Value	Implementation plan not submitted		n.a	Implementation plan submitted		
Date	29-Apr-2016		26-Aug-2016	31-Dec-2021		

 Complete process and ber 	neficiary assessment for at least	one of the government	funding programs for yo	outh (Text, Custom
	Baseline	Actual (Previous)	Actual (Current)	End Target
Value	No process and beneficiary assessments conducted		n.a	One or more process and beneficiary assessments completed
Date	29-Apr-2016		26-Aug-2016	31-Dec-2021

Overall Comments

Data on Financial Performance

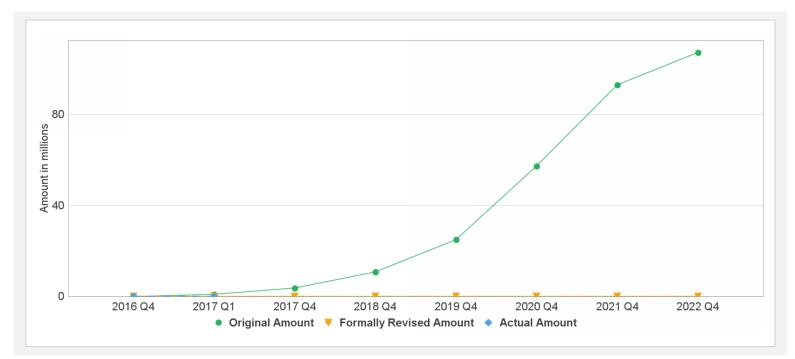




Disbursements (by loan)

Project	Loan/Credit/TF	Status	Currency	Original	Revised	Cancelled	Disbursed	Undisbursed	Disbursed
P151831	IDA-58120	Not Effective	XDR	106.50	106.50	0.00	0.00	106.50) 0%
Key Dates (by loan)									
Project	Loan/Credit/TF	Status	Approval Dat	e Signir	ng Date	Effectiveness [Date Orig.	Closing Date	Rev. Closing Date
P151831	IDA-58120	Not Effective	20-May-2016		-		31-De	c-2021	31-Dec-2021

Cumulative Disbursements



Restructuring History

There has been no restructuring to date.

Related Project(s)



There are no related projects.