Report No: ISR6818

# Implementation Status & Results Uruguay

UY Non Communicable Diseases Prevention Project (P050716)

Operation Name: UY Non Communicable Diseas (P050716)	es Prevention Project	Project Stage:	Implementation	Seq.No: 9	Status: ARCHIVED	Archive Date:	13-Aug-2012
	Country: Uruguay		Approval F	Y: 2008			
Product Line: IBRD/IDA	Region: LATIN AMERICA A	ND CARIBBEAN	Lending Ins	strument: Specific	c Investment Loan		
Implementing Agency(ies): Ministry of Public Health							

#### **Key Dates**

Board Approval Date	28-Aug-2007	Original Closing Date 31-Dec-2012	Planned Mid Term Review Date 06-Dec-2010	Last Archived ISR Date 16-Oct-2011
Effectiveness Date	09-Jan-2008	Revised Closing Date 31-Dec-2012	Actual Mid Term Review Date 10-Dec-2010	

#### **Project Development Objectives**

Project Development Objective (from Project Appraisal Document)

The operation would seek to support the Government's efforts to further strengthen its health delivery services and the current health policy framework for NCD. In this context, the specific development objectives of the proposed operation would be: (i) To expand accessibility and quality of primary health care services related to selected NC% s early detection and medical care; and (ii) To avoid and reduce exposure to selected NCDs risk factors as well as their health effects

Has the Project Development Objective been changed since Board Approval of the Project?

### Component(s)

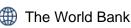
Component Name	Component Cost
Strengthening of the MSP's Capacity to Address the Country's Changing Epidemiological Profile	6.10
Improving Access to Quality Health Care Services for Prevalent NCDs in Public Care Facilities	15.80
Implementation of the Previniendo Pilot Program	3.80
Project Management	2.10

### **Overall Ratings**

	Previous Rating	Current Rating
Progress towards achievement of PDO	Moderately Satisfactory	Moderately Satisfactory
Overall Implementation Progress (IP)	Moderately Satisfactory	Moderately Satisfactory
Overall Risk Rating	Moderate	

### **Implementation Status Overview**

Project implementation continues improving and has maintained good performance from last supervision. The main achievements since August 2011 are the following: (i) advances are being made in the implementation of the National Integrated Health Information System (NIHIS), including: key databases have been integrated; implementation of electronic



Report No: ISR6818

medical records has been successfully carried out in the State Health Service Administration (ASSE) reaching primary health care doctors in 12 / 19 departments; and hospital discharges are being classified using the International Classification of Disease (ICD-10) and have increased from 68% to 89% in last eight months among ASSE providers and have reached 100% among private providers; (ii) Health Situation monitoring continues to improve, with the addition of four new departmental Health Situation Rooms (now 13 / 19) contributing to the modernization and decentralization of the health surveillance system; (iii) regular publication of electronic surveillance bulletins; (iv) surveillance of injuries from external causes: the first survey was conducted at emergency rooms in Montevideo City hospitals (information for the year 2011 is in the process of analysis and final publication); (v) 11 /19 health prevention projects at community level have been completed and evaluated, while eight projects are under implementation; (vi) the national health promotion strategy is being implemented at departmental level; (vii) NCD Quality Standards for first level facilities have been developed and are being used to certify public health facilities; and (viii) almost US\$10 million of medical equipment (including for mammography) was purchased to strengthen the capacity of first level facilities to work with NCD patients.

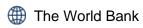
L	ca	ш	JH	3

Country	First Administrative Division	Location	Planned	Actual
Uruguay	Not Entered	Departamento de Treinta y Tres		
Uruguay	Not Entered	Departamento de Tacuarembó		
Uruguay	Not Entered	Departamento de San José		
Uruguay	Not Entered	Departamento de Río Negro		
Uruguay	Not Entered	Departamento de Montevideo		
Uruguay	Not Entered	Departamento de Canelones		

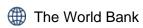
#### Results

Project Development Objective Indicators						
Indicator Name	Core	Unit of Measure		Baseline	Current	End Target
Percentage of women between 50 and 69		Percentage	Value	8.11	17.10	45.00
years of age having had a mammogram in any			Date	29-Dec-2006	29-Dec-2011	
given year.			Comments	The baseline value was corrected in 2007 to 8,11 % for total population whose mammograms were reported to the Cancer Prevention Committee and to 21.09%, corresponding to the percentage of women 50 - 69, ASSE beneficiaries.	Indicator updated annually. The new equipment entered into use at the end of 2011. The data is preliminary and it covers only ASSE population. The information for the insured population is pending yet.	
Percentage of selected NCDs cases (hypertension; diabetes; and obesity/ overweight) diagnosed by primary care teams		Text	Value	a. Hypertension 54.7; b. Diabetes 63.94; c. Obesity/overweight: 13.5	Not Available	a. Hypertension: 85; b. Diabetes: 93; Obesity/ overweight: 65
under follow-up.			Date	29-Dec-2006	23-May-2012	31-Dec-2012

			Comments	Data from National Survey of Risk Factors 2006.	The new National Survey of Risk Factors is planned to be carried out during 2012.	
Percentage of the estimated number of		Text	Value	0 %	Not Available	60%
newborns with disabilities under follow-up by Early Detection Treatment Units.			Date	29-Dec-2006	23-May-2012	31-Dec-2012
Lany Detection Treatment Onits.			Comments		Indicator updated annually. The indicator was achieved successfully in2010. The same is expected for 2011.	
Percentage of population being screened for		Text	Value	0%	Not Available	65%
NCDs risk-factors in participating departments.			Date	29-Dec-2006	30-Dec-2011	31-Dec-2012
			Comments		Indicator updated annually. It is in the process of being measured. It was 13.5% in March 2011. Indicator with progress but with possible delay.	
Intermediate Results Indicators						
Indicator Name	Core	Unit of Measure		Baseline	Current	End Target
Disability, Early Detection and Treatment Units		Number	Value	0.00	10.00	5.00
are developed.			Date	29-Dec-2006	23-May-2012	31-Dec-2012
			Comments		Indicator achieved and surpassed.	
Personnel in health promotion unit are trained.		Number	Value	0.00	121.00	100.00
			Date	29-Dec-2006	23-May-2012	31-Dec-2012
			Comments		Indicator achieved and surpassed.	
Annual Tobacco media campaign is developed		Number	Value	0.00	12.00	5.00
in any given year.			Date	29-Dec-2006	23-May-2012	31-Dec-2012
			Comments		From 2007 to 2011 six national stop smoking campaigns, plus six national pictograph campaigns, totaling 12 media campaigns.	



A National Promotion Advocacy group is conformed.	Text	Value	The National Promotion Advocacy group does not exist.	Advocacy group working actively	A National Promotion Advocacy group is conformed
		Date	29-Dec-2006	23-May-2012	31-Dec-2012
		Comments		Indicator achieved	
Regulatory framework affecting essential NCDs and risk factors is reviewed to assess their effectiveness.	Text	Value	n/a	Existing regulatory framework for NCDs was reviewed. Action is being taken to improve framework for selected risk factors (e.g. fried oil in restaurants.	Regulatory framework affecting essential NCDs and risk factors reviewed.
		Date	29-Dec-2006	23-May-2012	31-Dec-2012
		Comments		Indicator achieved	
Primary health care establishments are	Number	Value	0.00	0.00	200.00
certified and quality accredited on NCDs		Date	29-Dec-2006	23-May-2012	31-Dec-2012
medical care ambulatory procedures.		Comments	There was not legal framework neither accreditation guidelines	Certification process is being carried out for 70 primary health care facilities in ASSE. Methodology used for certification is slower than expected. Progress to goal is delayed.	
Percentage of reduction in hospital admissions for treatments more appropriately provided at lower levels:a. Hypertension crisisb. Stroke c.Ketoacidosis diabetic	Text	Value	<ul><li>a) Hypertension Crisis - 100 cases.</li><li>b) Stroke 571 cases</li><li>C) K A. Diabetic - 107 cases</li></ul>	Not Available	a. Hypertension crisis 30% b. Stroke 30% c.Ketoacidosis diabetic 50%
		Date	29-Dec-2007	23-May-2012	31-Dec-2012
		Comments	year 2007. Upon 20208 ASSE hospital discharges.	Results are affected by very low number of cases. Indicator is not statistically robust and will be dropped during upcoming restructuring.	
2. Percentage of reduction in the number of advanced-stage cases for specific NCDs assisted under the FNR relative to all cases in the same NCDs category: a.	Text	Value	Angioplasty 72.4 % (as consequence of hypertension) Dialysis 74.3 % (having hypertension as risk factor)	Not available	5 %
Cardiovascular disease by hypertension and		Date	29-Dec-2006	23-May-2012	31-Dec-2012
		Comments	Angioplasty 601/830 cases Dialysis 150/200 cases	Results are affected by very low number of cases. Indicator is not statistically	




					robust and will be dropped during upcoming restructuring.	
Health personnel receiving training (number)	X	Number	Value	100.00	1871.00	4000.00
			Date	29-Dec-2006	24-May-2012	31-Dec-2012
			Comments		On track	
Percentage of population of pilot departments		Percentage	Value	0.00		65.00
screened for NCDs risk factor.			Date	29-Dec-2006	24-May-2012	31-Dec-2012
			Comments	The program did not exist.	Indicator updated annually. It is in the process of being measured. It was 13.5% in March 2011. The indicator is best measured at the end of the calendar year. Indicator with progress but with possible delay.	
Percentage of cases diagnosed and under follow-up by primary care teams for the following NCDs: a. Hypertension b.		Text	Value	a.Hypertension: 49.1% b.Diabetes: 73% c.Obesity/ overweight: 0%	Not Available	a.Hypertension 85% b.Diabetes 93% c.Obesity / overweight 65%
Diabetes c. Obesity / overweight			Date	29-Dec-2006	24-May-2012	31-Dec-2012
			Comments	Data from 2006 Risk factor Survey. It would be not totally consistent at departmental level.	Information on progress will become available only after the next Risk Factor Survey is carried out (expected end 2012)	
3. Percentage of reduction in hospital admissions for treatments more appropriately provided at lower levels:a. Hypertension		Text	Value	Hypertensive Crisis 75 cases Strokes 47 cases Diabetic ketoacidosis 7 cases	Not available	<ul><li>a. Hypertension crisis 70%</li><li>b. Stroke 70%</li><li>c. Ketoacidosis diabetic 70%</li></ul>
crisisb. Stroke c.Ketoacidosis diabetic			Date	29-Dec-2006	24-May-2012	31-Dec-2012
			Comments	Total hospital discharges due to related illness.	Information on progress will be available only after the next NCDs Risk Factor Survey has been completed (expected end of 2012)	
4. Percentage of reduction in the number of advanced-stage cases for Cardiovascular		Text	Value	Angioplasty 80% Dialysis 77.3%	Not available	10% of reduction
disease and Chronic Kidney Failure by			Date	29-Dec-2006	24-May-2012	31-Dec-2012
nypertension assisted under the FNR relative to all cases in the same category			Comments	Angioplasty 85/ 112 cases Dialysis 17/ 21 cases	Results are affected by very small number of cases. Indicator is not statistically	



robust and will be dropped during upcoming restructuring 5. Primary care providers under Annual Percentage Value 0.00 81.20 85.00 Performance Agreements with DHIE Date 29-Dec-2006 24-May-2012 31-Dec-2012 Comments In progress, on track To develop and apply a methodology to assess Text Value n/a Methodology has been Methodology has been the financial impact on public finances and developed and is being developed in conjunction with household budgets of alternative health care the Ministry of Finance and is applied. reform strategies. being implemented in any given year Date 29-Dec-2006 24-May-2012 31-Dec-2012 Comments Indicator on track 527.00 Students in public schools participating in Percentage Value 0.00 20.00 #healthy school# campaigns. Date 29-Dec-2006 24-May-2012 31-Dec-2012 Comments Indicator achieved successfully Regularly report of consolidated data Number Value 0.00 3.00 9.00 on number of patients diagnosed with specific Date 29-Dec-2006 24-May-2012 31-Dec-2012 NCDs and currently under treatment Comments In 2010, three departments under the Previniendo pilot program began reporting. Now, an information system to report the information isbeing implemented in other departments. Thus all departments are expected to submitted regular reports in 2012. Indicator is on track Primary health facilities uses regularly the Number Value 11.00 14.00 205.00 diagnosis s and monitoring system Date 29-Dec-2006 24-May-2012 31-Dec-2012 Comments Diagnosis s and monitoring The equipment needed for the system is called "SGS" SGS installation has been procured. Although Indicator is delayed in its progress to the goal, it is expected to be reached, now that equipment was purchased.

Report No: ISR6818



Main health sector databases virtually integrated into the National Health Information System	Text	Value	0	4	Four (4): BPS, RUCAF, ASSE beneficiary and FNR beneficiary databases are virtually integrated into the National Health InformationSystem.
		Date	29-Dec-2006	24-May-2012	31-Dec-2012
		Comments	Data base are not integrated	Indicator successfully reached: Databases are integrated and functioning.	
Information reporting of the health	Percentage	Value	10.00	69.20	85.00
surveillance system requirements are comply		Date	29-Dec-2006	24-May-2012	31-Dec-2012
by the health public units		Comments	Notifiable diseases, (timely weekly) using hepatitis as tracer	Notifiable diseases, (timely weekly) using hepatitis as tracer. Indicator updated annually. It was 69.2% for 2010. Indicator is on track	
Data definitions and coding standards for	Number	Value	24.00	35.00	34.00
pathologies issued.		Date	29-Dec-2006	24-May-2012	31-Dec-2012
		Comments		Reviewed 24 existing guidelines. Eleven new diseases were incorporated. Their guides will be developed in October 2012. Indicator successfully achieved	
Public Health Bulletins and Surveillance	Number	Value	0.00	5.00	2.00
Bulletins published according to norms in any		Date	29-Dec-2006	24-May-2012	31-Dec-2012
given year.		Comments		Indicator achieved and surpassed.	
Additional DIGESA staff trained in #Data for	Number	Value	5.00	6.00	20.00
Decision-Making.#		Date	29-Dec-2006	24-May-2012	31-Dec-2012
		Comments		Indicator is delayed. Procurement process to contract training provider failed twice.	
DIGESA key personnel trained in SEVES.	Number	Value	0.00	149.00	50.00
		Date	29-Dec-2006	24-May-2012	31-Dec-2012
		Comments	SEVES: Surveillance System	Indicator achieved and surpassed.	



10 key staff trained in laboratory safety. Number Value 0.00 10.00 10.00 29-Dec-2006 24-May-2012 31-Dec-2012 Date Activity completed by end Comments 2011. Indicator achieved DIGESA additional key staff members trained Value 10.00 36.00 30.00 Number in outbreak investigation. Date 29-Dec-2006 24-May-2012 31-Dec-2012 Comments Indicator achieved. Communicable disease outbreaks reported by 10.00 90.00 Percentage Value surveillance system are managed at local level Date 29-Dec-2006 05-Jun-2012 31-Dec-2012 according to norms. Comments Indicator updated annually. It is currently being measured for 2011. It was surpassed in 2010 (96.2%). Indicator on track Municipalities carry out #healthy spaces# Percentage Value 0.00 50.00 campaigns Date 29-Dec-2006 05-Jun-2012 31-Dec-2012 Comments Indicator updated annually. It is currently being measured for 2011. It was surpassed in 2010 (52.6%). Indicator on track 100.00 95.00 Health promotion subprojects related to NCDs Percentage Value 0.00 are implemented in participating healthy 29-Dec-2006 31-Dec-2012 Date 05-Jun-2012 spaces and are evaluated. Comments Indicator achieved and surpassed

### Data on Financial Performance (as of 27-Jun-2012)

Financial Agreement(s) Key Dates												
Project	Ln/Cr/Tf	Status	Approval Date	Signing Date	Effectiveness Date	Original Closing Date	Revised Closing Date					
P050716	IBRD-74860	Effective	28-Aug-2007	13-Dec-2007	09-Jan-2008	31-Dec-2012	31-Dec-2012					

#### **Disbursements (in Millions)**

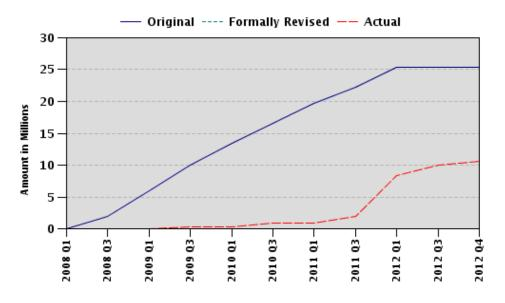
Figure 1 A marrow (/a) Marr Datas

Project	Ln/Cr/Tf	Status	Currency	Original	Revised	Cancelled	Disbursed	Undisbursed	% Disbursed
P050716	IBRD-74860	Effective	USD	25.30	25.30	0.00	10.65	14.65	42.00

## **Disbursement Graph**

Report No: ISR6818





# **Key Decisions Regarding Implementation**

The MOH sent a request for project extension and will sent to the bank a request for project restructuring.

# **Restructuring History**

There has been no restructuring to date.

# **Related Projects**

There are no related projects.