

Report No: ISR208

# Implementation Status & Results Croatia

**Agricultural Acquis Cohesion Project (P091715)** 

Operation Name: Agricultural Acquis Cohesion Project (P091715)			) Pro	ject Stage:	Implementation	Seq.No: 9	Status: ARCHIVED	Last Modi	fied Date: 11-Feb-2011	
		Country: Croat	ia		Approval F	Y: 2006				
Product Line: IBRD/IDA Region: EUROPE AND CEN			OPE AND CENTRAL	ASIA	Lending Ins	trument: Specifi	c Investment Loan			
Implementing Agency	Implementing Agency(ies): Ministry of Agriculture, Forestry and Water Management									
Key Dates										
Board Approval Date	16-Feb-2006	Original Closing Date	31-Oct-2010	Planned	d Mid Term Review Da	ate 30-Sep-20	09 Last Archiv	ed ISR Date	14-Jun-2010	
Effectiveness Date	21-Nov-2006	Revised Closing Date	28-Feb-2012	Actual N	Mid Term Review Date	15-Apr-200	09			

## **Project Development Objectives**

#### Agricultural Acquis Cohesion Project (P091715)

Project Development Objective (from Project Appraisal Document)

The objective of the project is to develop sustainable systems and capacities within the MAFWM to ensure timely compliance with EU acquis conditions in the rural sector.

Has the Project Development Objective been changed since Board Approval of the Program?

 $\bigcirc$  Yes  $\odot$  No

#### Agricultural Pollution Control Project (P100639)

Global Environmental Objective (from Project Appraisal Document)

The development objective of the project is to significantly increase the use of environmentally friendly agricultural practices by farmers in Croatia's Pannonian plain in order to reduce nutrient discharge from agricultural sources to surface and ground water bodies.

Has the Global Environmental Objective been changed since Board Approval of the Program?



Component(s)

Component Name	Component Cost	
Strengthen Capacity for Absorbing EU Financial Assistance in Agriculture	18.55	
Empowernment of MAFWM Administration and Management	7.58	
Ensuring Safe Food and Sanitary and Phytosanitary Conditions	19.55	
Project Management	0.90	
APCP (GEF): Mitigating Nutrients from Point-Source Pollution	0.00	
APCP (GEF) Development and Promotion of Agri-Environment Measures	0.00	
APCP (GEF) Public Awareness and Replication Strategy	0.00	

**Overall Ratings** 

	Previous Rating	Current Rating
Progress towards achievement of PDO	Moderately Satisfactory	Satisfactory
Progress towards achievement of GEO	Moderately Satisfactory	Moderately Satisfactory
Overall Implementation Progress (IP)	Moderately Satisfactory	Satisfactory
Overall Risk Rating		

### **Implementation Status Overview**

Project restructuring was successful. Implementation speed has picked up, and all critical contracts are now under implementation. Croatia'S negotiations of its EU accession agricultural chapter are now technically complete. Thus it is anticipated that the project will achieve its development objective. Bank's focus during the coming year will be on providing agricultural acquis related support to the Ministry.

#### Results

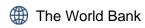
Project Development Objective Indicators								
Indicator		Baseline	Current	End Target				
Indicator Name Croatia completes the negotiation of its EU accession agricultural chapter		Value	Value	Value				
		0%	90% completion	100%				
		Date	Date	Date				
		23-Jan-2006	03-Feb-2011	28-Feb-2012				
Туре	Unit of Measure	Comment	Comment	Comment				
Custom Indicator	Text		Up from 75% at the time of previous mission.					

## **Global Environmental Objective Indicators**

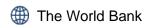
Report No: ISR208



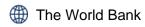
Indicator		Baseline	Current	End Target
Indicator Name		Value	Value	Value
At least 40% of the farming population in the project areas adopting preventive and remedial measures to reduce nutrient discharge		Few	13%	40%
		Date	Date	Date
		23-Jan-2006	03-Feb-2011	28-Feb-2012
Туре	Unit of Measure	Comment	Comment	Comment
Custom Indicator	Text		Based on the second GEF survey.	
Indicator		Baseline	Current	End Target
Indicator Name		Value	Value	Value
	vareness of linkages between local actions and	Little	An estimated 50% of rural	High
impact on water nutri	ent load	Date	population were influenced by	Date
		06-Dec-2007	some of the project's promotional tools. However, all of Croatia	28-Feb-2012
Type	Unit of Measure	Comment	active farmers received Good	Comment
Custom Indicator	Text		Agricultural Practice (GAP)	
			broschure.	
			Date	
			03-Feb-2011	
			Comment	
			During 2010 project have	
			undertaken vast program of	
			promoting GAP through all available media channels,	
			distribution of the GAP brochures,	
			planting of cover crops, seminars	
			and field days.	
Indicator		Baseline	Current	End Target
Indicator Name		Value	Value	Value
At least 10% reductic groundwater in the th	on in discharge of nutrients into surface and	none	Not measured	10%
groundwater in the th	ilee project regions	Date	Date	Date
		06-Dec-2007	03-Feb-2011	28-Feb-2012
Туре	Unit of Measure	Comment	Comment	Comment
Custom Indicator	Text		This indicator is not pursued. Very	
			difficult to measure in a meaningful	
			way during the lifetime of the project.	



Indicator		Baseline	Current	End Target	
Indicator Name SAPARD Managing A Agency are establish	Authority, Monitoring Committee and Payment ed	Value Not established	Value 100% achievement.	Value Established	
		Date 23-Jan-2006	Date 03-Feb-2011	Date 28-Feb-2012	
Type Unit of Measure  Custom Indicator Text		Comment	Comment  Fully achieved. IPARD - Instrument for Pre-Accession Assistance for Rural Development (follow up for SAPARD - Special Accession Programme for Agriculture and Rural Development) Managing Authority, Monitoring Committee and Payment Agency are established and functional.	Comment	
Indicator		Baseline	Current	End Target	
Indicator Name Level of SAPARD dis  Type Custom Indicator	Sbursement  Unit of Measure  Text	Value 0% Date 23-Jan-2006 Comment	Value 62.12% of SAPARD funds are committed. Date 03-Feb-2011 Comment SAPARD fund closed on December 31, 2009. By the closing date, 48.33% of committed funds were disbursed.	Value 100% Date 28-Feb-2012 Comment	
Indicator		Baseline	Current	End Target	
Indicator Name MAFWM uses a fast, reliable and secure communication system		Value 30% Date 23-Jan-2006	Value 85% of Ministry of Agriculture, Fisheries, and Rural Development (MAFRD) have acces to such system.	Value 100% Date 28-Feb-2012	
Type  Custom Indicator	Unit of Measure Text	Comment	Date 03-Feb-2011 Comment Previous mission 50%	Comment	



Indicator		Baseline	Current	End Target
Indicator Name		Value	Value	Value
		20%	90% of MAFWM have easy access	100%
		Date	to and systematically use	Date
		23-Jan-2006	electronic databases.	28-Feb-2012
Туре	Unit of Measure	Comment	Date	Comment
Custom Indicator	Text		03-Feb-2011	
			Comment	
			Previous mission 40%.	
Indicator		Baseline	Current	End Target
Indicator Name		Value	Value	Value
Croatian sanitary and phytosanitary management systems are EU/		40%	70% of standards are EU/WTO	100%
WTO compliant and r	egionally based	Date	compliant.	Date
		23-Jan-2006	Date	28-Feb-2012
Туре	Unit of Measure	Comment	03-Feb-2011	Comment
Custom Indicator	Text		Comment	
			Previous mission 50%	
Indicator		Baseline	Current	End Target
ndicator Name		Value	Value	Value
	ck farms in three participating counties that have	Number of manure platforms - "0"	1 platform completed.	30
animal waste storage	S	Date	Date	Date
		06-Dec-2007	03-Feb-2011	28-Feb-2012
Туре	Unit of Measure	Comment	Comment	Comment
Custom Indicator	Text		5 under construction. 5 with permits approved and about to start construction.	



Indicator		Baseline	Current	End Target	
Indicator Name		Value	Value	Value	
Unified set of monitoring guidelines and standards for soil and water adopted and implemented		Not according to EU standards	In place.	In place	
		Date	Date	Date	
		06-Dec-2007	03-Feb-2011	28-Feb-2012	
Гуре	Unit of Measure	Comment	Comment	Comment	
Custom Indicator	Text		Croatian Water's main laboratory and institutions that analyze soil both have developed standards which are basically harmonized with EU requirements.		
ndicator		Baseline	Current	End Target	
Indicator Name		Value	Value	Value	
At least 200ha of pilot GAP demonstration sites in each of the three		none	700 ha	200 ha	
counties		Date	Date	Date	
		06-Dec-2007	03-Feb-2011	28-Feb-2012	
Гуре	Unit of Measure	Comment	Comment	Comment	
Custom Indicator	Text		All contracts have been signed. Demonstration sites were sown fall of 2010.		
ndicator		Baseline	Current	End Target	
ndicator Name		Value	Value	Value	
	ed area in the project counties under relevant	none	30%	15%	
nutrient reduction measures		Date	Date	Date	
		06-Dec-2007	03-Feb-2011	28-Feb-2012	
Гуре	Unit of Measure	Comment	Comment	Comment	
Custom Indicator	Text		According to survey, 30% of farmers use soil analysis for precise nutrition. planning.		



Indicator		Baseline	Current	End Target
Indicator Name		Value	Value	Value
Percentage increase of rural population in project and non-project areas aware of and initiating / implementing actions related to nutrient		Very low percentage if any.	82% of interviewed farmers have	85%
		Date	an awareness of GAP and	Date
reduction		06-Dec-2007	necessity to adopt preventive measures.	28-Feb-2012
Туре	Unit of Measure	Comment	Date	Comment
Custom Indicator	Text		03-Feb-2011	
			Comment	
			Information is based on the second GEF financed survey. However, only few of the farmers - mainly those who are in process of building new sheds - have actually initiated some actions in the required direction.	

# **Data on Financial Performance (as of 24-Jan-2011)**

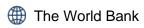
Financial A	Agreement(s	s) Kev	Dates
-------------	-------------	--------	-------

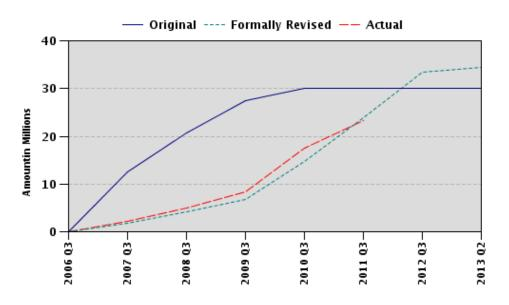
	( ) )					
Project	Loan No.	Status	Approval Date	Signing Date	Effectiveness Date	Closing Date
P091715	IBRD-73600	Effective	16-Feb-2006	08-May-2006	21-Nov-2006	28-Feb-2012
P091715	TF-56498	Effective	08-May-2006	08-May-2006	08-May-2006	28-Feb-2012
P100639	TF-90845	Effective	11-Mar-2008	11-Mar-2008	31-Jul-2008	31-Jul-2012

## **Disbursements (in Millions)**

Project	Loan No.	Status	Currency	Original	Revised	Cancelled	Disbursed	Undisbursed	% Disbursed
P091715	IBRD-73600	Effective	USD	30.14	30.14	0.00	19.49	13.67	65.00
P091715	TF-56498	Effective	USD	4.75	4.75	0.00	2.66	2.09	56.00
P100639	TF-90845	Effective	USD	5.00	5.00	0.00	1.14	3.86	23.00

# Disbursement Graph





## **Key Decisions Regarding Implementation**

No decisions to report.

## **Restructuring History**

Level two Approved on 24-Jun-2010

## **Related Projects**

P100639-Agricultural Pollution Control Project